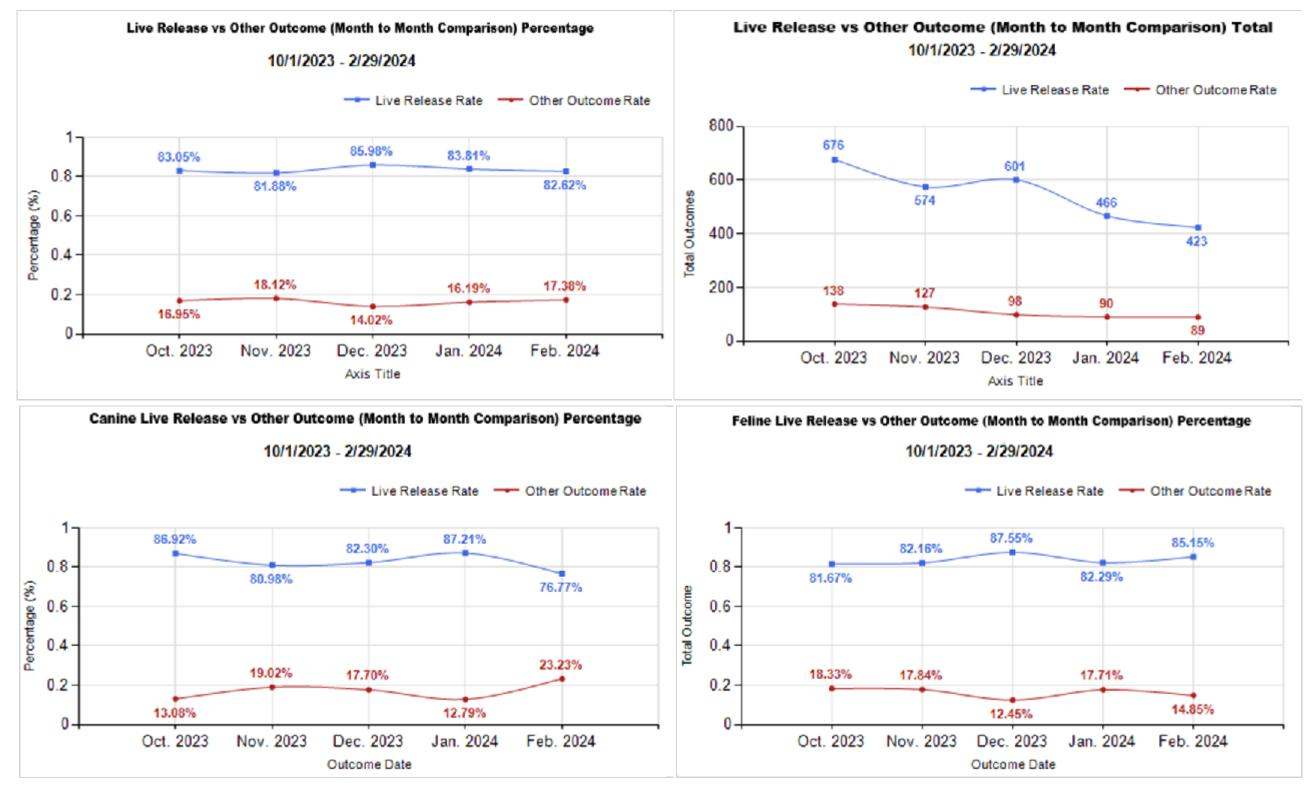
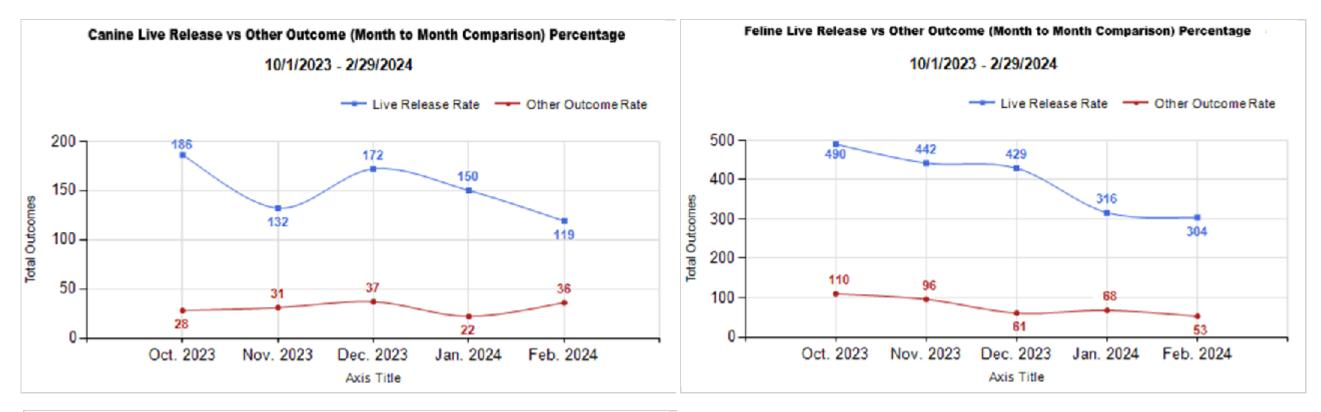
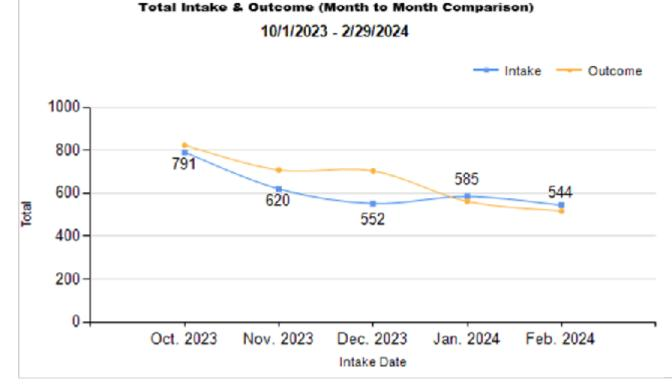
	Intake & Outcome Statistics				Month to Month Comparison					
	(10/1/2023 - 2/29/2024) Pivoted by Intake & Outcome	Feline	Canine	Total	Oct. 2023	Nov. 2023	Dec. 2023	Jan. 2024	Feb. 2024	
	LIVE INTAKE									
в	Stray/At Large	2,040	704	2,744	718	542	474	533	477	
С	Relinquished by Owner	83	102	185	35	38	59	29	24	
D	Owner Intended Euthanasia	6	8	14	5	1	2	2		
Е	Transferred in from Agency (In State)	0	0	0	0	0	0	0		
Е	Transferred in from Agency (Out of State)	0	0	0	0	0	0	0	(	
F	Cruelty/Confiscate (Other Intakes)	32	83	115	26	27	13	16	3	
F	Born in the Shelter (Other Intakes)	0	1	1	0	1	0	0		
F	Returns (Other Intakes)	15	18	33	7	11	4	5		
G	Total Live Intake [B+C+D+E+F]	2,176	916	3,092	791	620	552	585	54	
	OUTCOMES									
Н	Adoption	984	440	1,424	367	368	343	186	16	
I	Return to Owner	21	182	203	54	37	44	37	3	
J	Transferred to Another Agency	52	137	189	40	22	62	33	3	
Κ	Return to Field	924	0	924	215	147	152	210	20	
L	Other Live Outcomes	0	0	0	0	0	0	0		
Μ	Subtotal: Live Outcomes [H+I+J+K+L]	1,981	759	2,740	676	574	601	466	42	
Ν	Died in Care	53	1	54	29	14	5	4		
0	Lost in Care	14	0	14	0	1	8	5		
Ρ	Shelter Euthanasia	321	153	474	109	112	85	81	8	
Q	Owner Intended Euthanasia	6	26	32	9	7	5	6		
R	Subtotal: Other Outcomes [N+O+P+Q]	394	180	574	147	134	103	96	9	
S	Total Outcomes [ M + R ]	2,375	939	3,314	823	708	704	562	51	
	Asilomar "Lite" Live Release Rate:	83.62%	83.13%	83.49%	83.05%	81.88%	85.98%	83.81%	82.62%	
	Canine Asilomar "Lite" Live Release Rate Feline Asilomar "Lite" Live Release Rate			83.13% 83.62%	86.92% 81.67%		82.30% 87.55%	87.21% 82.29%	76.77° 85.15°	

Formula: M / (S subtract Q) 2,740 / ( 3,314 subtract 32 ) = 83.49%



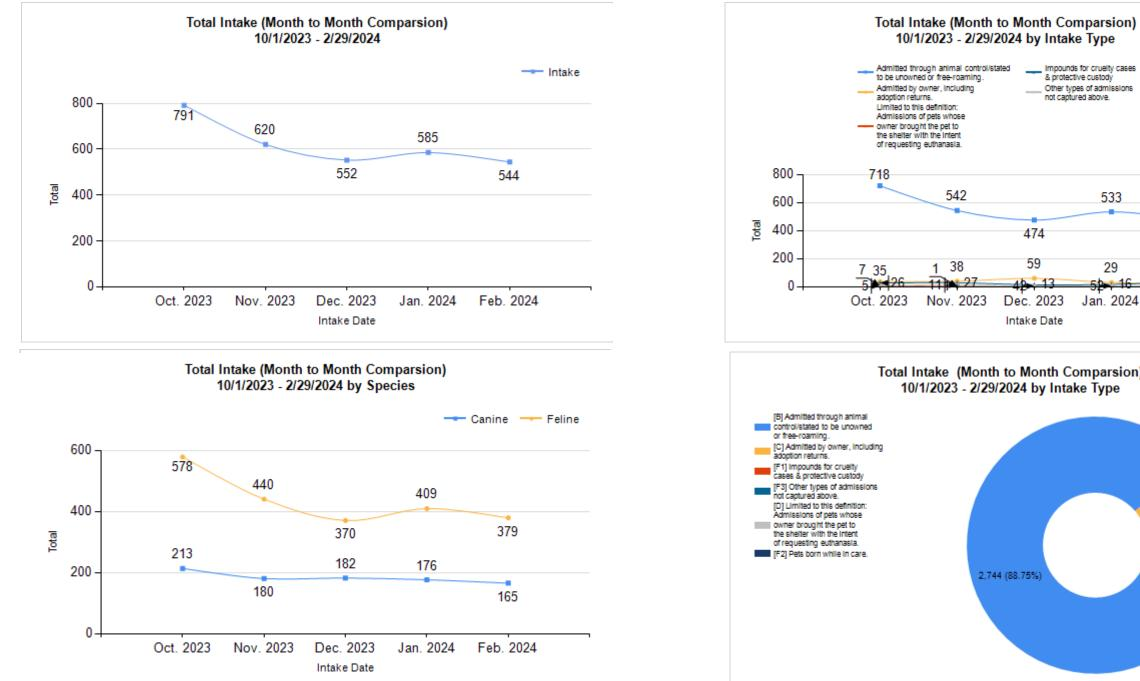
<sup>3/1/2024 9:57:15</sup> AM

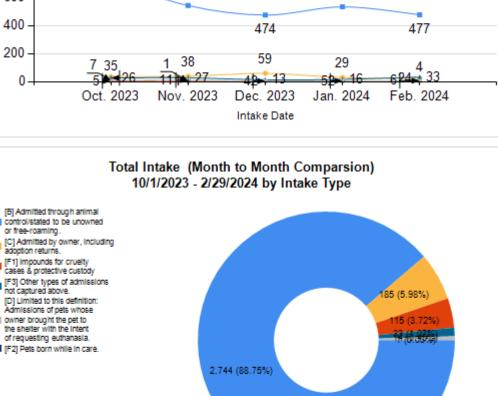




	Intake	Statistics Pivoted by Species (10/1/2023 - 2/29/2024)			Month to	Month Co	mparison	
Species		Name	Total	Oct. 2023	Nov. 2023	Dec. 2023	Jan. 2024	Feb. 2024
Feline	В	Stray/At Large	2,040	553	410	329	392	356
	С	Relinquished by Owner	83	13	15	36	10	g
	D	Owner Intended Euthanasia	6	0	0	2	2	2
	E	Transferred in from Agency (In State)	0	0	0	0	0	C
	E	Transferred in from Agency (Out of State)	0	0	0	0	0	C
	F	Cruelty/Confiscate (Other Intakes)	32	8	8	1	4	11
	F	Returns (Other Intakes)	15	4	7	2	1	1
	F	Born in the Shelter (Other Intakes)	0	0	0	0	0	C
		Feline Live Intake	2,176	578	440	370	409	379
Canine	В	Stray/At Large	704	165	132	145	141	121
	С	Relinquished by Owner	102	22	23	23	19	15
	D	Owner Intended Euthanasia	8	5	1	0	0	2
	E	Transferred in from Agency (Out of State)	0	0	0	0	0	C
	E	Transferred in from Agency (In State)	0	0	0	0	0	C
	F	Cruelty/Confiscate (Other Intakes)	83	18	19	12	12	22
	F	Returns (Other Intakes)	18	3	4	2	4	Ę
	F	Born in the Shelter (Other Intakes)	1	0	1	0	0	(
		Canine Live Intake	916	213	180	182	176	165
	В	Stray/At Large	2,744	718	542	474	533	477
	С	Relinquished by Owner	185	35	38	59	29	24
	D	Owner Intended Euthanasia	14	5	1	2	2	4
	E	Transferred in from Agency (In State)	0	0	0	0	0	C
	E	Transferred in from Agency (Out of State)	0	0	0	0	0	C
	F	Cruelty/Confiscate (Other Intakes)	115	26	27	13	16	33
	F	Returns (Other Intakes)	33	7	11	4	5	6
	F	Born in the Shelter (Other Intakes)	1	0	1	0	0	C
	G	Total Live Intake	3,092	791	620	552	585	544

3/1/2024 9:57:15 AM





impounds for crueity cases

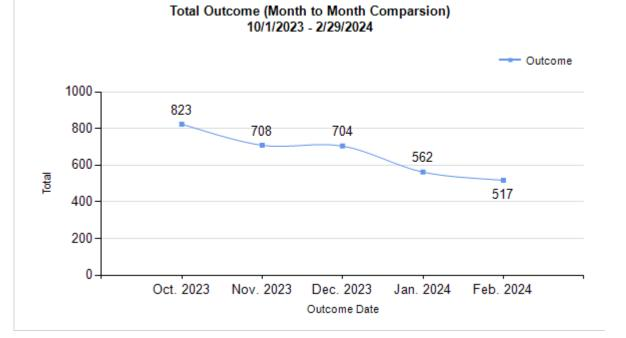
& protective custody Other types of admissions

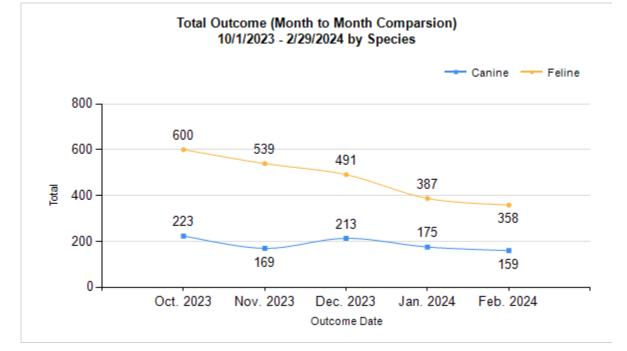
not captured above.

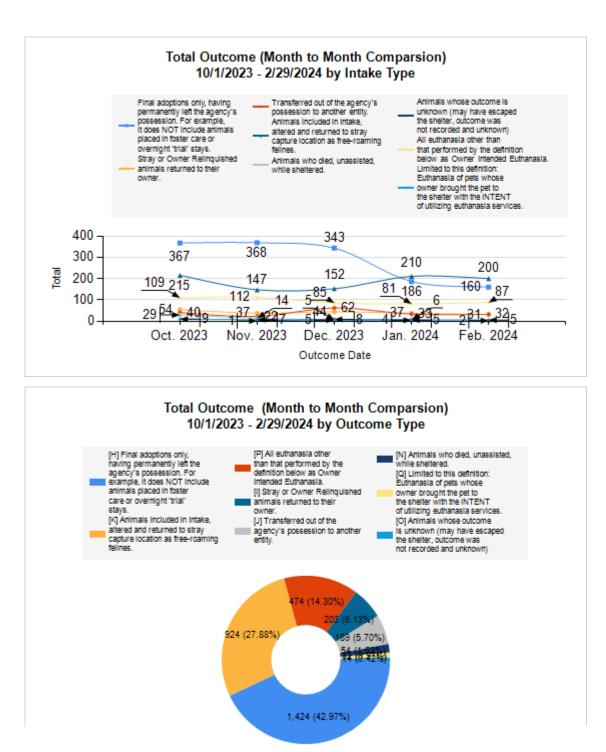
533

Pets born while in care.

C	outco	me Statistics Pivoted by Species (10/1/2023 - 2/29/2024	Month to Month Comparison						
Species		Name	Total	Oct. 2023	Nov. 2023	Dec. 2023	Jan. 2024	Feb. 2024	
Canine	н	Adoption	440	100	79	95	91	75	
	I	Return to Owner	182	48	34	39	35	26	
	J	Transferred to Another Agency	137	38	19	38	24	18	
	к	Return to Field	0	0	0	0	0	0	
	L	Other Live Outcomes	0	0	0	0	0	0	
	м	Subtotal: Live Outcomes	759	186	132	172	150	119	
	Ν	Died in Care	1	0	0	0	0	1	
	0	Lost in Care	0	0	0	0	0	0	
	Р	Shelter Euthanasia	153	28	31	37	22	35	
	Q	Owner Intended Euthanasia	26	9	6	4	3	4	
	R	Subtotal: Other Outcomes	180	37	37	41	25	40	
		Canine Total Outcome	939	223	169	213	175	159	
Feline	н	Adoption	984	267	289	248	95	85	
	I	Return to Owner	21	6	3	5	2	5	
	J	Transferred to Another Agency	52	2	3	24	9	14	
	к	Return to Field	924	215	147	152	210	200	
	L	Other Live Outcomes	0	0	0	0	0	C	
	м	Subtotal: Live Outcomes	1,981	490	442	429	316	304	
	Ν	Died in Care	53	29	14	5	4	1	
	0	Lost in Care	14	0	1	8	5	C	
	Р	Shelter Euthanasia	321	81	81	48	59	52	
	Q	Owner Intended Euthanasia	6	0	1	1	3	1	
	R	Subtotal: Other Outcomes	394	110	97	62	71	54	
		Feline Total Outcome	2,375	600	539	491	387	358	
	н	Adoption	1,424	367	368	343	186	160	
	I	Return to Owner	203	54	37	44	37	31	
	J	Transferred to Another Agency	189	40	22	62	33	32	
	к	Return to Field	924	215	147	152	210	200	
	L	Other Live Outcomes	0	0	0	0	0	C	
	N	Died in Care	54	29	14	5	4	2	
	0	Lost in Care	14	0	1	8	5		
	P	Shelter Euthanasia	474						
	-	Owner Intended Euthanasia	32						
	Q	·							
	S	Total Outcome	3,314	823	708	704	562	517	







## 3/1/2024 9:57:15 AM

	TOTAL				Canine		Feline			
	Live Release	Live Release (%)	Change (%)	Live Release	Live Release (%)	Change (%)	Live Release	Live Release (%)	Change (%)	
Oct. 2023	676	83.05%	NaN	186	86.92%	NaN	490	81.67%	NaN	
Nov. 2023	574	81.88%	-1.16%	132	80.98%	-5.93%	442	82.16%	0.49%	
Dec. 2023	601	85.98%	4.10%	172	82.30%	1.32%	429	87.55%	5.39%	
Jan. 2024	466	83.81%	-2.17%	150	87.21%	4.91%	316	82.29%	-5.26%	
Feb. 2024	423	82.62%	-1.20%	119	76.77%	-10.44%	304	85.15%	2.86%	
10/1/2023 - 2/29/2024	3314	83.49%								

Formula: M / (S subtract Q) 2,740 / ( 3,314 subtract 32 ) = 83.49%