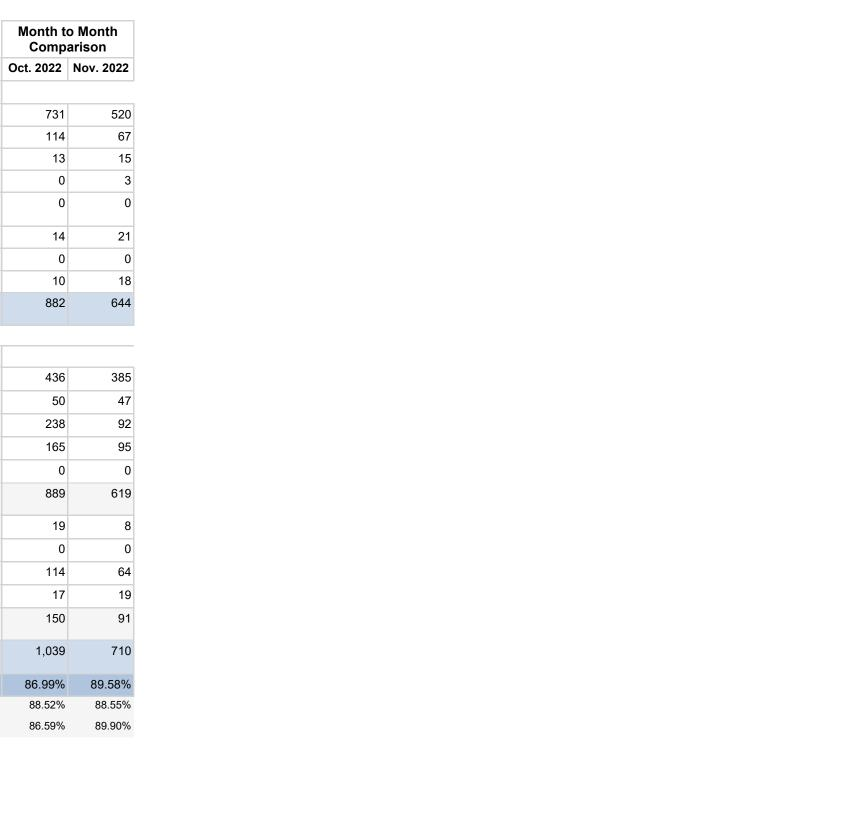
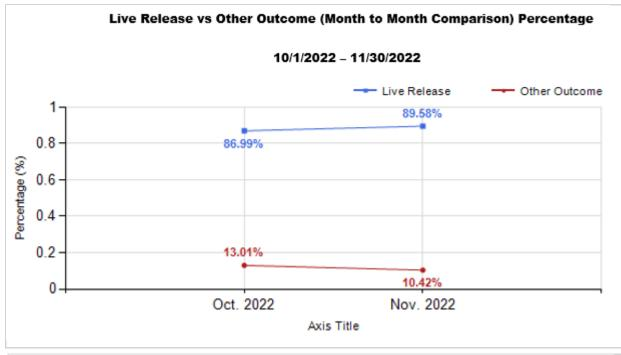
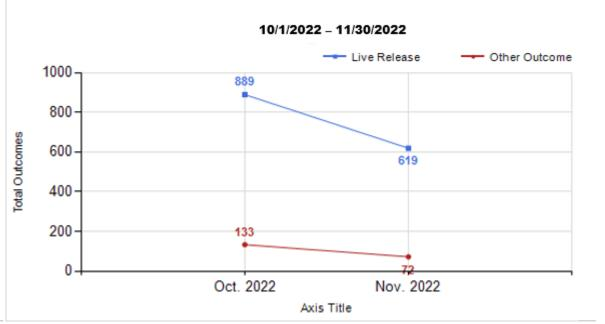
	Intake & Outcome Statistics (10/1/2022 - 11/30/2022)				Month to Comp	
	Pivoted by Intake & Outcome	Canine	Feline	Total	Oct. 2022	Nov. 2022
	LIVE INTAKE					
В	Stray/At Large	329	922	1,251	731	520
С	Relinquished by Owner	24	157	181	114	67
D	Owner Intended Euthanasia	18	10	28	13	15
E	Transferred in from Agency (In State)	0	3	3	0	3
E	Transferred in from Agency (Out of State)	0	0	0	0	0
F	Cruelty/Confiscate (Other Intakes)	23	12	35	14	21
F	Born in the Shelter (Other Intakes)	0	0	0	0	0
F	Returns (Other Intakes)	19	9	28	10	18
G	Total Live Intake [B+C+D+E+F]	413	1,113	1,526	882	644

	OUTCOMES					
Н	Adoption	174	647	821	436	385
ı	Return to Owner	83	14	97	50	47
J	Transferred to Another Agency	75	255	330	238	92
K	Return to Field	0	260	260	165	95
L	Other Live Outcomes	0	0	0	0	0
M	Subtotal: Live Outcomes [H+I+J+K+L]	332	1,176	1,508	889	619
N	Died in Care	2	25	27	19	8
0	Lost in Care	0	0	0	0	0
Р	Shelter Euthanasia	41	137	178	114	64
Q	Owner Intended Euthanasia	25	11	36	17	19
R	Subtotal: Other Outcomes [N+O+P+Q]	68	173	241	150	91
S	Total Outcomes [M+R]	400	1,349	1,749	1,039	710
	Asilomar "Lite" Live Release Rate:	88.53%	87.89%	88.03%	86.99%	89.58%
	Canine Asilomar "Lite" Live Release Rate			88.53%	88.52%	88.55%
	Feline Asilomar "Lite" Live Release Rate			87.89%	86.59%	89.90%

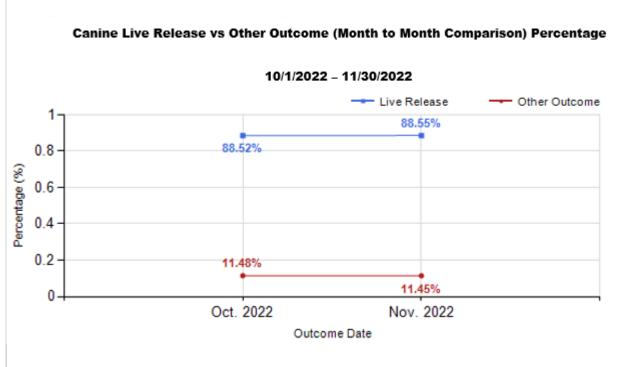
Formula: M / (S subtract Q) 1,508 / (1,749 subtract 36) = 88.03%

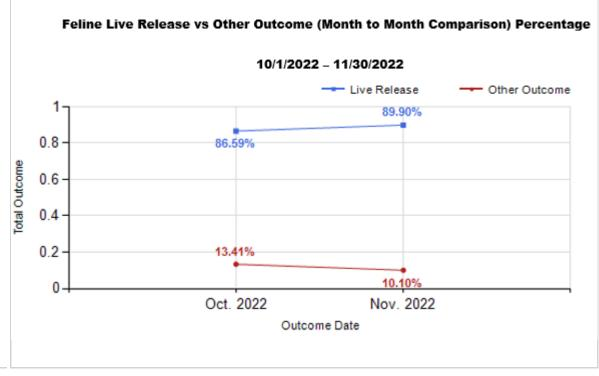


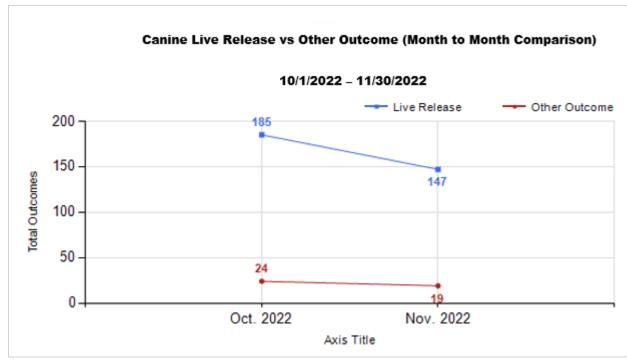


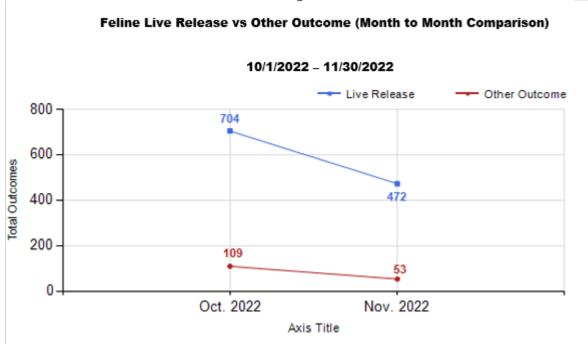


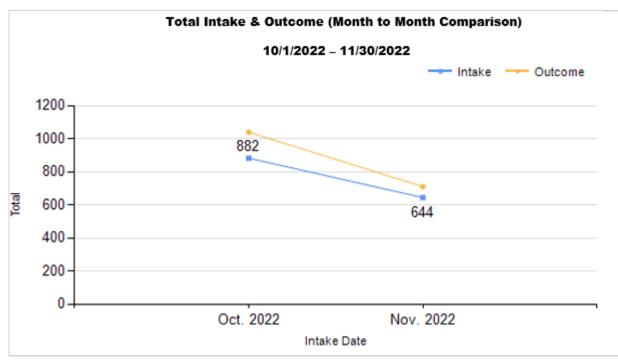
Live Release vs Other Outcome (Month to Month Comparison) Total







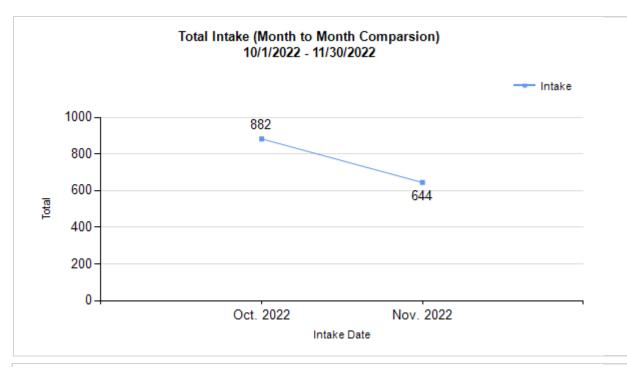


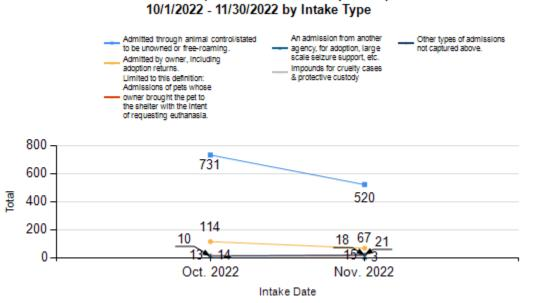


Intake	Statistics	Pivoted	by	Species
	(10/1/2022	- 11/30/2	202	2)

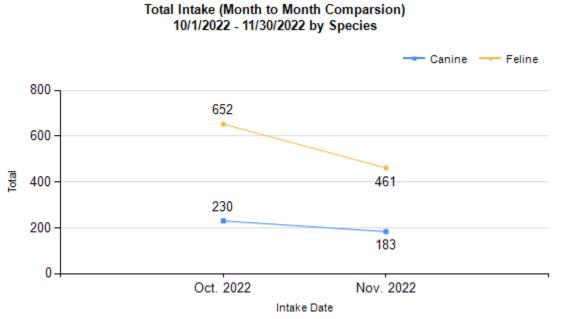
Month to Month Comparison

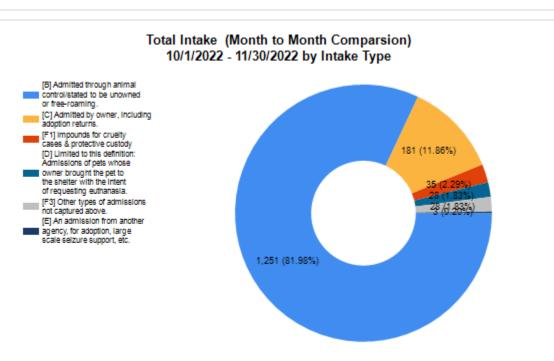
		·			
Species		Name	Total	Oct. 2022	Nov. 2022
Canine	В	Stray/At Large	329	185	144
	С	Relinquished by Owner	24	16	8
	D Owner Intended Euthanasia E Transferred in from Agency (Out of State)		18	7	11
			0	0	0
	E	Transferred in from Agency (In State)	329 185 24 16 sia 18 7 cy (Out of State) 0 0 cy (In State) 3 0 cy (In State) 0 0 cy (Out of State) 0 0 cy (In State) 0 0 cy (In State) 12 2 cy (In State) 0 0 cy (In State) 12 2 cy (In State) 13 652 cy (In State) 3 0 cy (In State) 3 0 cy (In State) 3 0 cy (Out of State) 0 0	0	
	F	Cruelty/Confiscate (Other Intakes)	23	12	11
	F	Returns (Other Intakes)	19	10	9
	F	Born in the Shelter (Other Intakes)	0	0	0
		Canine Live Intake	413	230	183
Feline	В	Stray/At Large	922	546	376
	С	Relinquished by Owner	157	98	59
	D	Owner Intended Euthanasia	10	6	4
	E	Transferred in from Agency (In State)	3	0	3
	E	Transferred in from Agency (Out of State)	0	0	0
	F	Returns (Other Intakes)	9	0	9
	F	Cruelty/Confiscate (Other Intakes)	12	2	10
	B		0		
		Feline Live Intake	1,113	652	461
	В	Stray/At Large	1,251	731	520
	С	Relinquished by Owner	181	114	67
	D	Owner Intended Euthanasia	28	13	15
	E	Transferred in from Agency (In State)	3	0	3
	E	Transferred in from Agency (Out of State)	0	0	0
	F	Cruelty/Confiscate (Other Intakes)	35	14	21
	F	Returns (Other Intakes)	28	10	18
	F	Born in the Shelter (Other Intakes)	0	0	0
	G	Total Live Intake	1,526	882	644





Total Intake (Month to Month Comparsion)

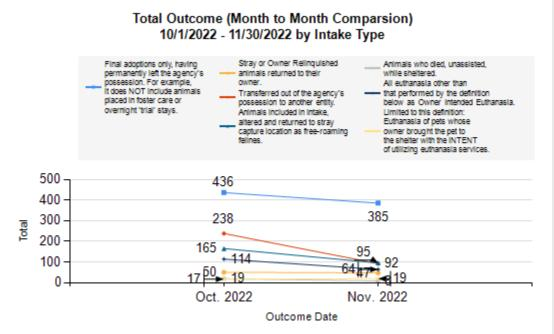


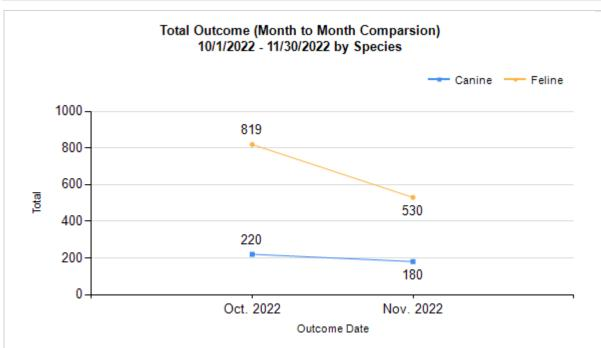


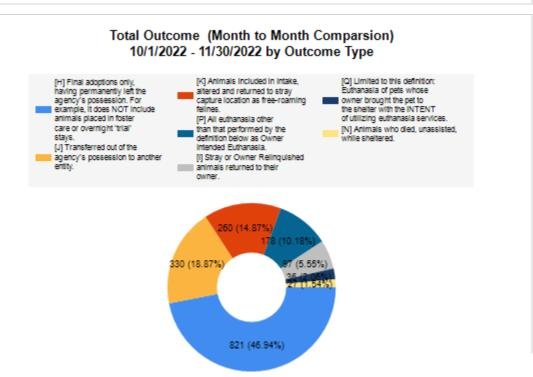
	Outco	me Statistics Pivoted by Species (10/1/2022 - 11/30/2022			o Month arison
Species		Name	Total	Oct. 2022	Nov. 2022
Canine	Н	Adoption	174	96	78
	1	Return to Owner	83	49	34
	J	Transferred to Another Agency	75	40	35
	K	Return to Field	0	0	0
	L	Other Live Outcomes	0	0	0
	M	Subtotal: Live Outcomes	332	185	147
	N	Died in Care	2	2	0
	0	Lost in Care	0	0	0
	Р	Shelter Euthanasia	41	22	19
	Q	Owner Intended Euthanasia	25	11	14
	R	Subtotal: Other Outcomes	68	35	33
		Canine Total Outcome	400	220	180
Feline	Н	Adoption	647	340	307
	1	Return to Owner	14	1	13
	J	Transferred to Another Agency	255	198	57
	K	Return to Field	260	165	95
	L	Other Live Outcomes	0	0	0
	M	Subtotal: Live Outcomes	1,176	704	472
	N	Died in Care	25	17	8
	0	Lost in Care	0	0	0
	Р	Shelter Euthanasia	137	92	45
	Q	Owner Intended Euthanasia	11	6	5
	R	Subtotal: Other Outcomes	173	115	58
		Feline Total Outcome	1,349	819	530
	Н	Adoption	821	436	385
	ı	Return to Owner	97	50	47
	J	Transferred to Another Agency	330	238	92
	K	Return to Field	260	165	95
	L	Other Live Outcomes	0	0	0
	N	Died in Care	27	19	8
	0	Lost in Care	0		
	Р	Shelter Euthanasia	178		
	Q	Owner Intended Euthanasia	36		19
	S	Total Outcome	1,749		











	TOTAL				Canine		Feline		
	Live Release	Live Release (%)	Change (%)	Live Release	Live Release (%)	Change (%)	Live Release	Live Release (%)	Change (%)
Oct. 2022	889	86.99%	NaN	185	88.52%	NaN	704	86.59%	NaN
Nov. 2022	619	89.58%	2.59%	147	88.55%	0.04%	472	89.90%	3.31%
10/1/2022 - 11/30/2022	1749	88.03%							

Formula: M / (S subtract Q) 1,508 / (1,749 subtract 36) = 88.03%