	Intake & Outcome Statistics				Month to Month Comparison			
	(10/1/2022 - 12/31/2022) Pivoted by Intake & Outcome	Canine Feline Total		Total	Oct. 2022	Nov. 2022	Dec. 2022	
	LIVE INTAKE							
в	Stray/At Large	482	1,306	1,788	732	520	536	
С	Relinquished by Owner	44	206	250	114	67	69	
D	Owner Intended Euthanasia	32	19	51	13	15	23	
E	Transferred in from Agency (In State)	0	3	3	0	3	0	
E	Transferred in from Agency (Out of State)	0	0	0	0	0	0	
F	Cruelty/Confiscate (Other Intakes)	41	26	67	13	21	33	
F	Born in the Shelter (Other Intakes)	0	0	0	0	0	0	
F	Returns (Other Intakes)	28	19	47	10	18	19	
G	Total Live Intake [B + C + D + E + F]	627	1,579	2,206	882	644	680	

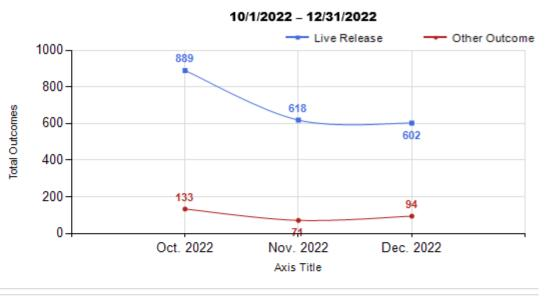
	OUTCOMES						
Н	Adoption	265	917	1,182	436	384	362
I	Return to Owner	111	18	129	50	47	32
J	Transferred to Another Agency	112	326	438	238	92	108
к	Return to Field	0	360	360	165	95	100
L	Other Live Outcomes	0	0	0	0	0	0
Μ	Subtotal: Live Outcomes [H + I + J + K + L]	488	1,621	2,109	889	618	602
Ν	Died in Care	2	30	32	19	7	6
0	Lost in Care	0	1	1	0	0	1
Р	Shelter Euthanasia	80	185	265	114	64	87
Q	Owner Intended Euthanasia	41	22	63	17	19	27
R	Subtotal: Other Outcomes [N+O+P+Q]	123	238	361	150	90	121
S	Total Outcomes [M + R]	611	1,859	2,470	1,039	708	723
	Asilomar "Lite" Live Release Rate:	85.61%	88.24%	87.62%	86.99%	89.70%	86.49%
	Canine Asilomar "Lite" Live Release Rate			85.61%	88.52%	88.55%	80.00%
	Feline Asilomar "Lite" Live Release Rate			88.24%	86.59%	90.06%	89.02%

Formula: M / (S subtract Q) 2,109 / (2,470 subtract 63) = 87.62%

Live Release vs Other Outcome (Month to Month Comparison) Percentage

Live Release vs Other Outcome (Month to Month Comparison) Total





Canine Live Release vs Other Outcome (Month to Month Comparison) Percentage

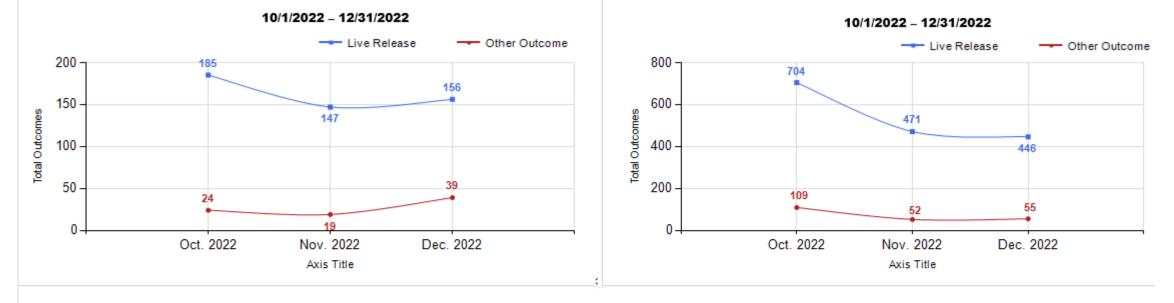
Feline Live Release vs Other Outcome (Month to Month Comparison) Percentage





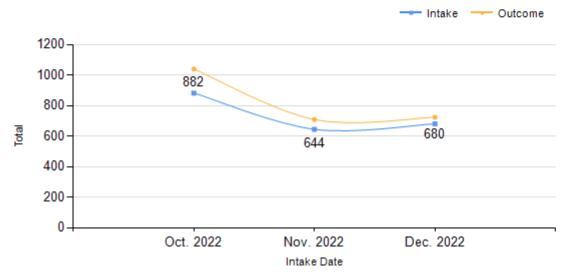
Canine Live Release vs Other Outcome (Month to Month Comparison)

Feline Live Release vs Other Outcome (Month to Month Comparison)

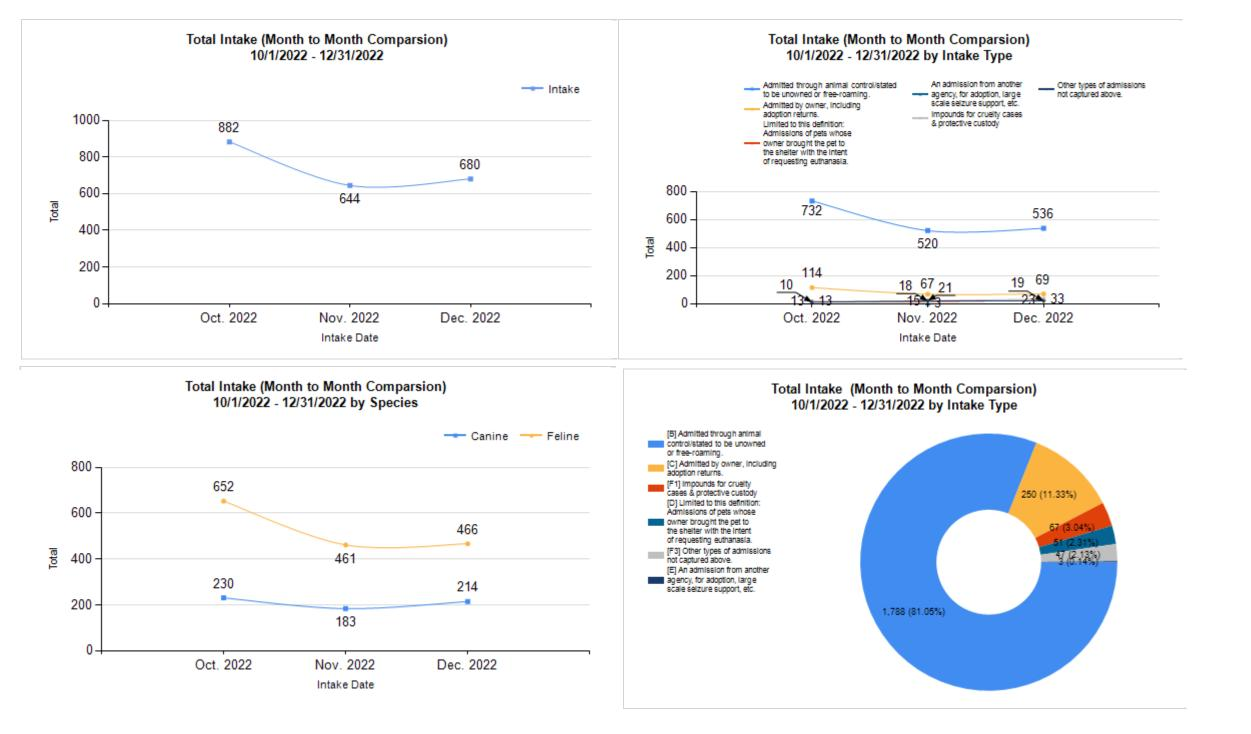


Total Intake & Outcome (Month to Month Comparison)

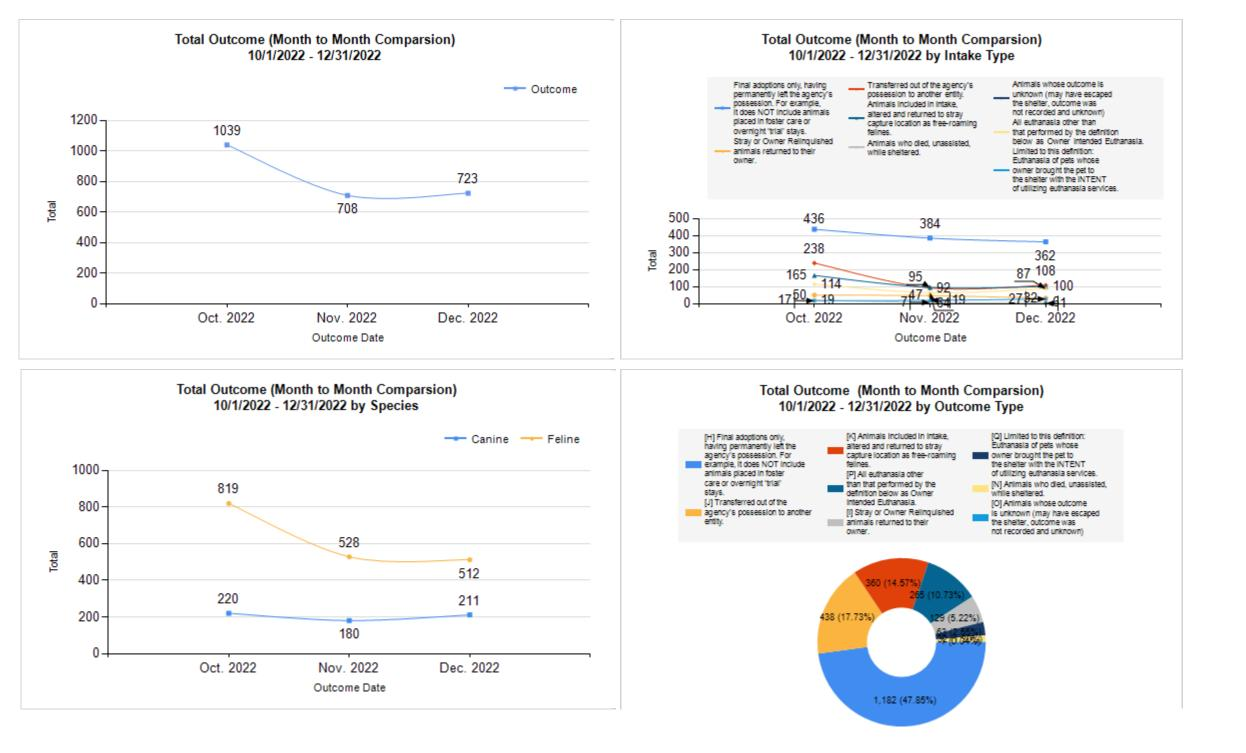
10/1/2022 - 12/31/2022



	Inta	ake Statistics Pivoted by Species (10/1/2022 - 12/31/2022)	Month to Month Comparison				
Species		Name	Total	Oct. 2022	Nov. 2022	Dec. 2022	
Canine	В	Stray/At Large	482	186	144	152	
	С	Relinquished by Owner	44	16	8	20	
	D	Owner Intended Euthanasia	32	7	11	14	
	E	Transferred in from Agency (Out of State)	0	0	0	C	
	E	Transferred in from Agency (In State)	0	0	0	C	
	F	Cruelty/Confiscate (Other Intakes)	41	11	11	19	
	F	Returns (Other Intakes)	28	10	9	g	
	F	Born in the Shelter (Other Intakes)	0	0	0	C	
		Canine Live Intake	627	230	183	214	
Feline	В	Stray/At Large	1,306	546	376	384	
	С	Relinquished by Owner	206	98	59	49	
	D	Owner Intended Euthanasia	19	6	4	ę	
	E	Transferred in from Agency (In State)	3	0	3	(
	E	Transferred in from Agency (Out of State)	0	0	0	(
	F	Cruelty/Confiscate (Other Intakes)	26	2	10	14	
	F	Returns (Other Intakes)	19	0	9	10	
	F	Born in the Shelter (Other Intakes)	0	0	0	(
		Feline Live Intake	1,579	652	461	466	
	В	Stray/At Large	1,788	732	520	536	
	С	Relinquished by Owner	250	114	67	69	
	D	Owner Intended Euthanasia	51	13	15	23	
	E	Transferred in from Agency (In State)	3	0	3	(
	E	Transferred in from Agency (Out of State)	0	0	0	(
	F	Cruelty/Confiscate (Other Intakes)	67	13	21	33	
	F	Returns (Other Intakes)	47	10	18	19	
	F	Born in the Shelter (Other Intakes)	0	0	0	(
	G	Total Live Intake	2,206	882	644	680	



Outcome Statistics Pivoted by Species (10/1/2022 - 12/31/2022				Month to Month Comparison				
Species		Name	Total	Oct. 2022	Nov. 2022	Dec. 2022		
Canine	Н	Adoption	265	96	78	9′		
	I	Return to Owner	111	49	34	28		
	J	Transferred to Another Agency	112	40	35	37		
	К	Return to Field	0	0	0	(
	L	Other Live Outcomes	0	0	0	(
	м	Subtotal: Live Outcomes	488	185	147	150		
	Ν	Died in Care	2	2	0	(
-	0	Lost in Care	0	0	0	(
	Р	Shelter Euthanasia	80	22	19	39		
	Q	Owner Intended Euthanasia	41	11	14	16		
	R	Subtotal: Other Outcomes	123	35	33	55		
		Canine Total Outcome	611	220	180	211		
Feline	н	Adoption	917	340	306	271		
	I	Return to Owner	18	1	13	4		
	J	Transferred to Another Agency	326	198	57	7		
	К	Return to Field	360	165	95	100		
	L	Other Live Outcomes	0	0	0	(
	м	Subtotal: Live Outcomes	1,621	704	471	446		
	Ν	Died in Care	30	17	7	E		
	0	Lost in Care	1	0	0			
	Р	Shelter Euthanasia	185	92	45	48		
	Q	Owner Intended Euthanasia	22	6	5	11		
	R	Subtotal: Other Outcomes	238	115	57	66		
		Feline Total Outcome	1,859	819	528	512		
	н	Adoption	1,182	436	384	362		
	I	Return to Owner	129	50	47	32		
	J	Transferred to Another Agency	438	238	92	108		
	К	Return to Field	360	165	95	100		
	L	Other Live Outcomes	0	0	0	(
	N	Died in Care	32	19	7	(
	0	Lost in Care	1					
	P	Shelter Euthanasia	265					
	Q	Owner Intended Euthanasia	63			27		
	S	Total Outcome	2,470					



	TOTAL			Canine			Feline		
	Live Release	Live Release (%)	Change (%)	Live Release	Live Release (%)	Change (%)	Live Release	Live Release (%)	Change (%)
Oct. 2022	889	86.99%	NaN	185	88.52%	NaN	704	86.59%	NaN
Nov. 2022	618	89.70%	2.71%	147	88.55%	0.04%	471	90.06%	3.46%
Dec. 2022	602	86.49%	-3.20%	156	80.00%	-8.55%	446	89.02%	-1.04%
10/1/2022 - 12/31/2022	2470	87.62%							

Formula: M / (S subtract Q) 2,109 / (2,470 subtract 63) = 87.62%