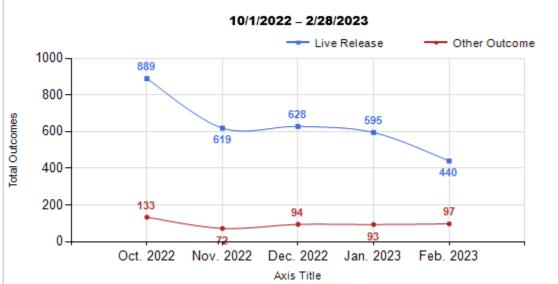
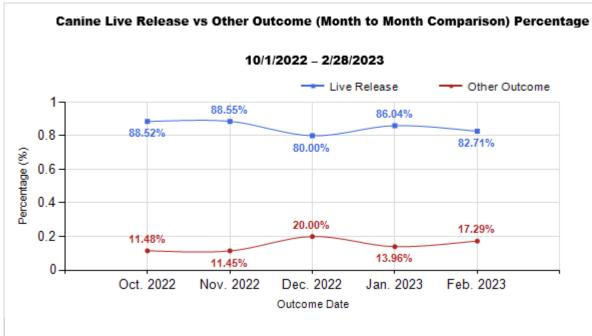
Intake & Outcome Statistics						Month to Month Comparison					
(10/1/2022 - 2/28/2023) Pivoted by Intake & Outcome		Canine	Feline	Total	Oct. 2022	Nov. 2022	Dec. 2022	Jan. 2023	Feb. 2023		
	LIVE INTAKE										
В	Stray/At Large	820	1,962	2,782	731	514	536	499	502		
С	Relinquished by Owner	101	305	406	114	67	69	102	54		
D	Owner Intended Euthanasia	54	26	80	13	15	23	15	14		
Е	Transferred in from Agency (In State)	1	3	4	0	3	0	1	C		
E	Transferred in from Agency (Out of State)	0	0	0	0	0	0	0	C		
F	Cruelty/Confiscate (Other Intakes)	73	35	108	14	21	33	15	25		
F	Born in the Shelter (Other Intakes)	0	0	0	0	0	0	0	C		
F	Returns (Other Intakes)	36	30	66	10	18	19	7	12		
G	Total Live Intake [B+C+D+E+F]	1,085	2,361	3,446	882	638	680	639	607		
	OUTCOMES										
Н	Adoption	464	1,237	1,701	436	385	388	277	215		
I	Return to Owner	183	28	211	50	47	32	38	44		
J	Transferred to Another Agency	209	383	592	238	92	108	104	50		
K	Return to Field	0	667	667	165	95	100	176	131		
L	Other Live Outcomes	0	0	0	0	0	0	0	C		
M	Subtotal: Live Outcomes [H+I+J+K+L]	856	2,315	3,171	889	619	628	595	440		
N	Died in Care	4	52	56	19	8	6	7	16		
0	Lost in Care	2	7	9	0	0	1	0	8		
Р	Shelter Euthanasia	144	280	424	114	64	87	86	73		
Q	Owner Intended Euthanasia	68	30	98	17	19	27	21	14		
R	Subtotal: Other Outcomes [N+O+P+Q]	218	369	587	150	91	121	114	111		
S	Total Outcomes [M+R]	1,074	2,684	3,758	1,039	710	749	709	551		
	Asilomar "Lite" Live Release Rate:	85.09%	87.23%	86.64%	86.99%	89.58%	86.98%	86.48%	81.94%		
	Canine Asilomar "Lite" Live Release Rate			85.09%	88.52%	88.55%	80.00%	86.04%	82.71%		
	Feline Asilomar "Lite" Live Release Rate			87.23%	86.59%	89.90%	89.56%	86.70%	81.42%		
	Formula:										

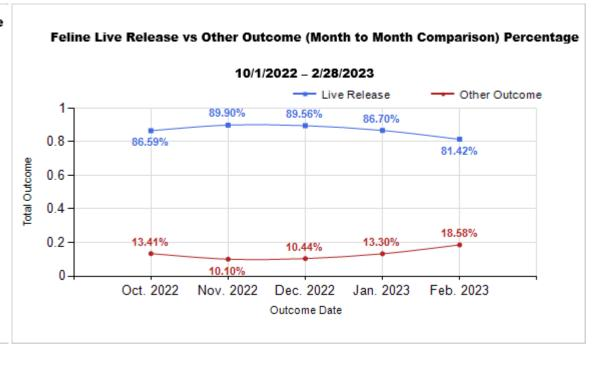
Formula: M / (S subtract Q) 3,171 / (3,758 subtract 98) = 86.64%

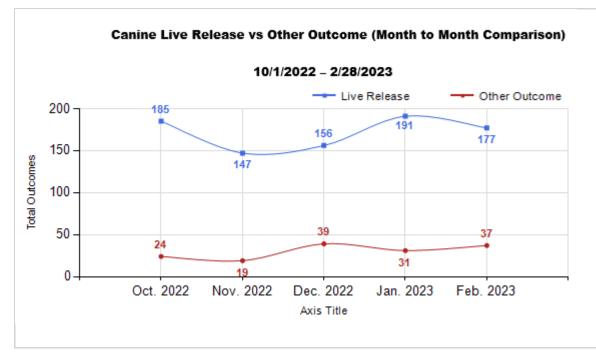


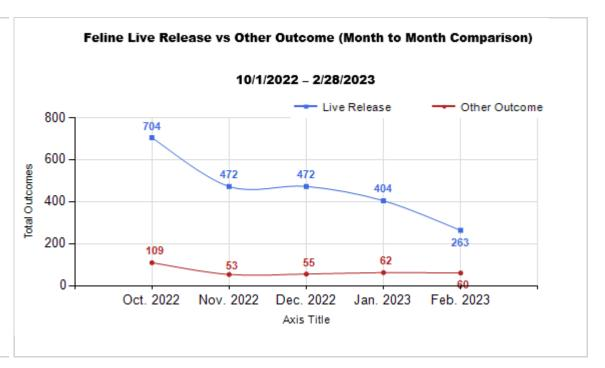


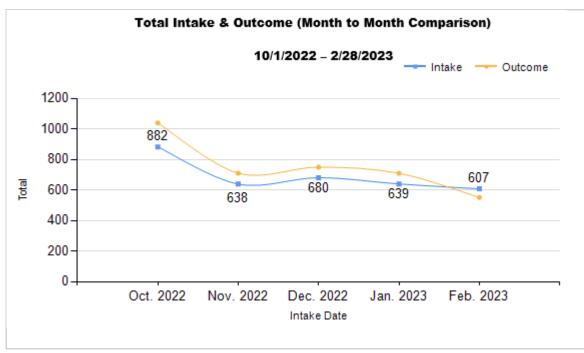
Live Release vs Other Outcome (Month to Month Comparison) Total









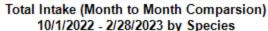


Intake Statistics Pivoted by Species (10/1/2022 - 2/28/2023)

Month to Month Comparison

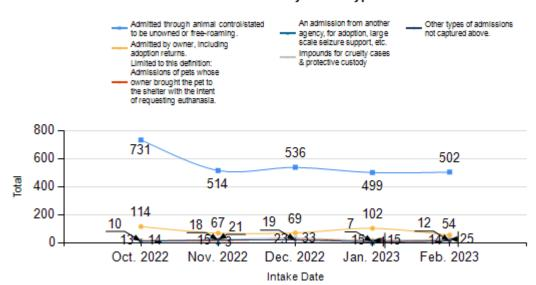
_	I	(10/1/2022 - 2/20/2023)	Τ_			I_		I
Species		Name	Total	Oct. 2022	Nov. 2022	Dec. 2022	Jan. 2023	Feb. 2023
Canine	В	Stray/At Large	820	185	144	152	171	168
	С	Relinquished by Owner	101	16	8	20	40	17
	D	Owner Intended Euthanasia	54	7	11	14	10	12
	E	Transferred in from Agency (In State)	1	0	0	0	1	0
	E	Transferred in from Agency (Out of State)	0	0	0	0	0	0
	F	Cruelty/Confiscate (Other Intakes)	73	12	11	19	11	20
	F	Born in the Shelter (Other Intakes)	0	0	0	0	0	0
	F	Returns (Other Intakes)	36	10	9	9	4	4
		Canine Live Intake	1,085	230	183	214	237	221
Feline	В	Stray/At Large	1,962	546	370	384	328	334
	С	Relinquished by Owner	305	98	59	49	62	37
	D	Owner Intended Euthanasia	26	6	4	9	5	2
	E	Transferred in from Agency (In State)	3	0	3	0	0	0
	Е	Transferred in from Agency (Out of State)	0	0	0	0	0	0
	F	Cruelty/Confiscate (Other Intakes)	35	2	10	14	4	5
	F	Born in the Shelter (Other Intakes)	0	0	0	0	0	0
	F	Returns (Other Intakes)	30	0	9	10	3	8
		Feline Live Intake	2,361	652	455	466	402	386
	В	Stray/At Large	2,782	731	514	536	499	502
	С	Relinquished by Owner	406	114	67	69	102	54
	D	Owner Intended Euthanasia	80	13	15	23	15	14
	E	Transferred in from Agency (In State)	4	0	3	0	1	0
	Е	Transferred in from Agency (Out of State)	0	0	0	0	0	0
	F	Cruelty/Confiscate (Other Intakes)	108	14	21	33	15	25
	F	Born in the Shelter (Other Intakes)	0	0	0	0	0	0
	F	Returns (Other Intakes)	66	10	18	19	7	12
	G	Total Live Intake	3,446	882	638	680	639	607



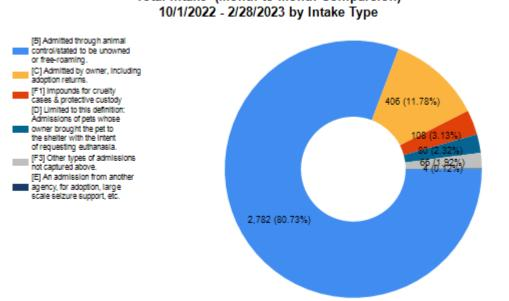




Total Intake (Month to Month Comparsion) 10/1/2022 - 2/28/2023 by Intake Type

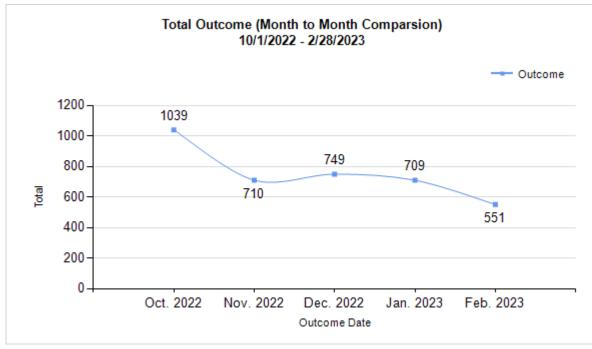


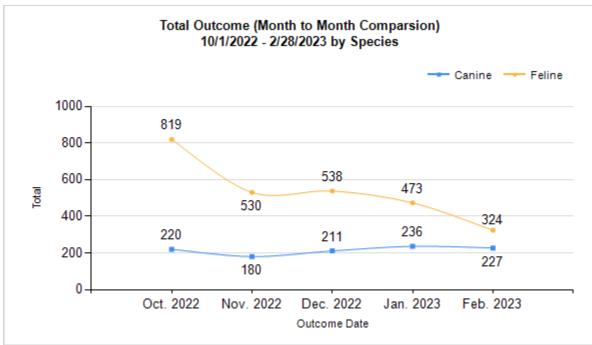
Total Intake (Month to Month Comparsion)

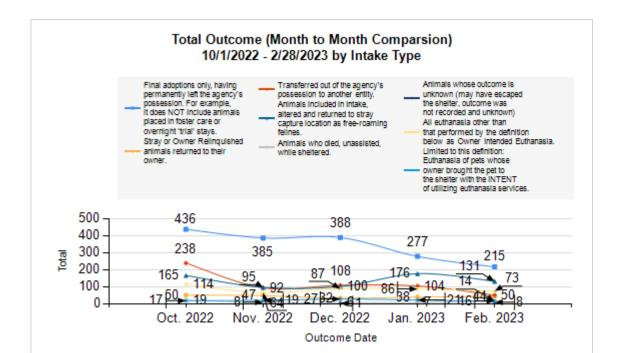


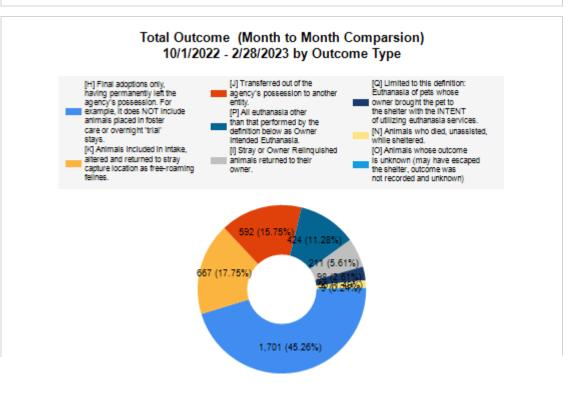
Outcome Statistics Pivoted by Species (10/1/2022 - 2/28/2023				Month to Month Comparison					
Species		Name	Total	Oct. 2022	Nov. 2022	Dec. 2022	Jan. 2023	Feb. 2023	
Canine	Н	Adoption	464	96	78	91	103	96	
	I	Return to Owner	183	49	34	28	36	36	
	J	Transferred to Another Agency	209	40	35	37	52	4	
	K	Return to Field	0	0	0	0	0	(
	L	Other Live Outcomes	0	0	0	0	0	(
	М	Subtotal: Live Outcomes	856	185	147	156	191	17	
	N	Died in Care	4	2	0	0	0	2	
	0	Lost in Care	2	0	0	0	0	2	
	Р	Shelter Euthanasia	144	22	19	39	31	33	
	Q	Owner Intended Euthanasia	68	11	14	16	14	13	
	R	Subtotal: Other Outcomes	218	35	33	55	45	50	
		Canine Total Outcome	1,074	220	180	211	236	227	
Feline	Н	Adoption	1,237	340	307	297	174	119	
	I	Return to Owner	28	1	13	4	2	3	
	J	Transferred to Another Agency	383	198	57	71	52	Ę	
	K	Return to Field	667	165	95	100	176	13′	
	L	Other Live Outcomes	0	0	0	0	0	(
	M	Subtotal: Live Outcomes	2,315	704	472	472	404	263	
	N	Died in Care	52	17	8	6	7	14	
	0	Lost in Care	7	0	0	1	0	6	
	Р	Shelter Euthanasia	280	92	45	48	55	40	
	Q	Owner Intended Euthanasia	30	6	5	11	7	•	
	R	Subtotal: Other Outcomes	369	115	58	66	69	6	
		Feline Total Outcome	2,684	819	530	538	473	324	
	Н	Adoption	1,701	436	385	388	277	21	
	I	Return to Owner	211	50	47	32	38	44	
	J	Transferred to Another Agency	592	238	92	108	104	50	
	K	Return to Field	667	165	95	100	176	13 ⁻	
	L	Other Live Outcomes	0	0	0	0	0	(
	N	Died in Care	56					16	
	0	Lost in Care	9						
	P	Shelter Euthanasia	424						
		Owner Intended Euthanasia	98			27		14	
	Q S	Total Outcome	3,758						











		TOTAL			Canine		Feline			
	Live Release	Live Release (%)	Change (%)	Live Release	Live Release (%)	Change (%)	Live Release	Live Release (%)	Change (%)	
Oct. 2022	889	86.99%	NaN	185	88.52%	NaN	704	86.59%	NaN	
Nov. 2022	619	89.58%	2.59%	147	88.55%	0.04%	472	89.90%	3.31%	
Dec. 2022	628	86.98%	-2.60%	156	80.00%	-8.55%	472	89.56%	-0.34%	
Jan. 2023	595	86.48%	-0.50%	191	86.04%	6.04%	404	86.70%	-2.87%	
Feb. 2023	440	81.94%	-4.55%	177	82.71%	-3.33%	263	81.42%	-5.27%	
10/1/2022 - 2/28/2023	3758	86.64%								

Formula: M / (S subtract Q) 3,171 / (3,758 subtract 98) = 86.64%