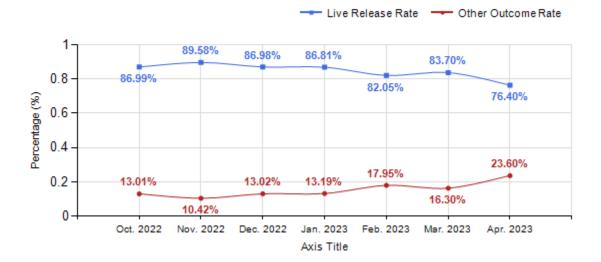
	Intake & Outcome Statistics				Month to Month Comparison								
	(10/1/2022 - 4/30/2023) Pivoted by Intake & Outcome LIVE INTAKE	Canine	Feline	Total	Oct. 2022	Nov. 2022	Dec. 2022	Jan. 2023	Feb. 2023	Mar. 2023	Apr. 2023		
В	Stray/At Large	1,101	2,881	3,982	731	514	536	500	500	562	639		
С	Relinquished by Owner	195	361	556	114	67	69	102	53	90	61		
D	Owner Intended Euthanasia	69	40	109	13	15	23	15	14	12	17		
Ε	Transferred in from Agency (In State)	1	8	9	0	3	0	1	0	1	4		
E	Transferred in from Agency (Out of State)	0	0	0	0	0	0	0	0	0	0		
F	Cruelty/Confiscate (Other Intakes)	125	54	179	14	21	33	15	25	32	39		
F	Born in the Shelter (Other Intakes)	0	5	5	0	0	0	0	0	5	0		
F	Returns (Other Intakes)	48	37	85	10	18	19	7	12	10	9		
G	Total Live Intake [B+C+D+E+F]	1,539	3,386	4,925	882	638	680	640	604	712	769		
	OUTCOMES												
Н	Adoption	635	1,522	2,157	436	385	388	294	223	234	197		
ı	Return to Owner	249	43	292	50	47	32	38	44	39	42		
J	Transferred to Another Agency	343	419	762	238	92	108	104	50	114	56		
K	Return to Field	0	943	943	165	95	100	176	131	147	129		
L	Other Live Outcomes	0	0	0	0	0	0	0	0	0	0		
M	Subtotal: Live Outcomes [H+I+J+K+L]	1,227	2,927	4,154	889	619	628	612	448	534	424		
N	Died in Care	5	93	98	19	8	6	7	18	14	26		
0	Lost in Care	1	10	11	0	0	1	0	7	0	3		
Р	Shelter Euthanasia	203	413	616	114	64	87	86	73	90	102		
Q	Owner Intended Euthanasia	87	46	133	17	19	27	21	14	17	18		
R	Subtotal: Other Outcomes [N+O+P+Q]	296	562	858	150	91	121	114	112	121	149		
S	Total Outcomes [M+R]	1,523	3,489	5,012	1,039	710	749	726	560	655	573		
	Asilomar "Lite" Live Release Rate:	85.45%	85.01%	85.14%	86.99%	89.58%	86.98%	86.81%	82.05%	83.70%	76.40%		
	Canine Asilomar "Lite" Live Release Rate			85.45%	88.52%	88.55%	80.00%	86.04%	83.10%	88.93%	81.66%		
	Feline Asilomar "Lite" Live Release Rate			85.01%	86.59%	89.90%	89.56%	87.16%	81.38%	80.05%	74.09%		

Formula: M / (S subtract Q) 4,154 / (5,012 subtract 133 ) = 85.14%

### Live Release Rate vs Other Outcome Rate (Month to Month Comparsion) Percentage 10/1/2022 - 4/30/2023

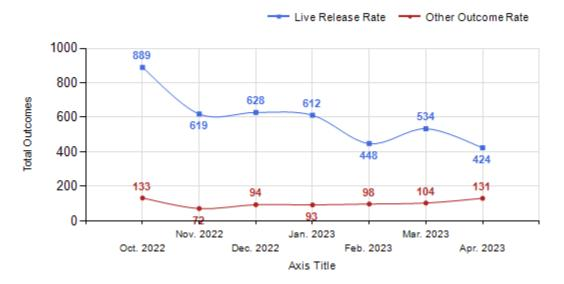


Canine Live Release Rate vs Other Outcome Rate (Month to Month Comparsion)

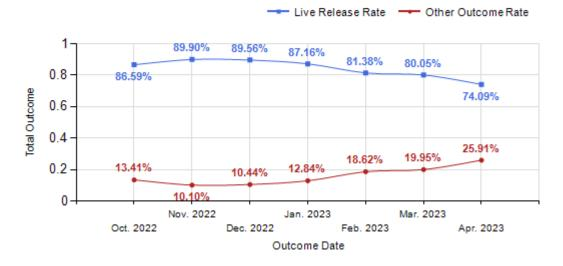
Percentage
10/1/2022 - 4/30/2023



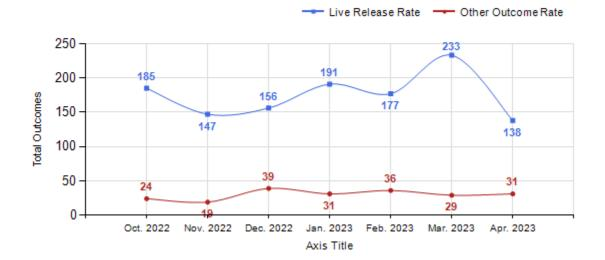
### Live Release Rate vs Other Outcome Rate (Month to Month Comparsion) Total 10/1/2022 - 4/30/2023



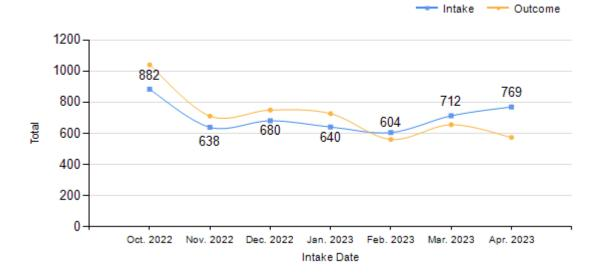
Feline Live Release Rate vs Other Outcome Rate (Month to Month Comparsion)
Percentage
10/1/2022 - 4/30/2023



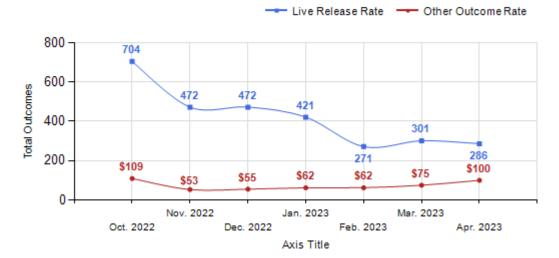
## Canine Live Release Rate vs Other Outcome Rate (Month to Month Comparsion) Percentage 10/1/2022 - 4/30/2023



Total Intake & Outcome (Month to Month Comparsion) 10/1/2022 - 4/30/2023



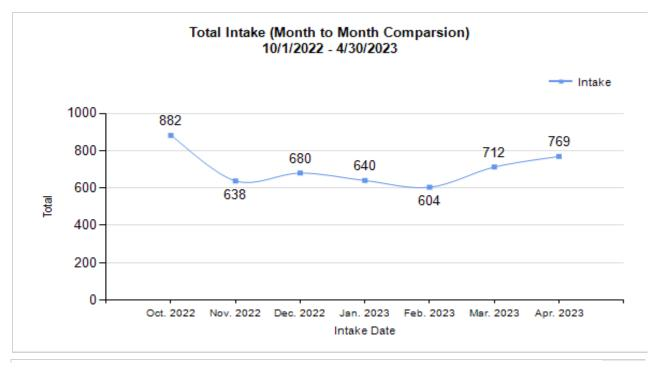
# Feline Live Release Rate vs Other Outcome Rate (Month to Month Comparsion) Percentage 10/1/2022 - 4/30/2023



### Intake Statistics Pivoted by Species (10/1/2022 - 4/30/2023)

#### **Month to Month Comparison**

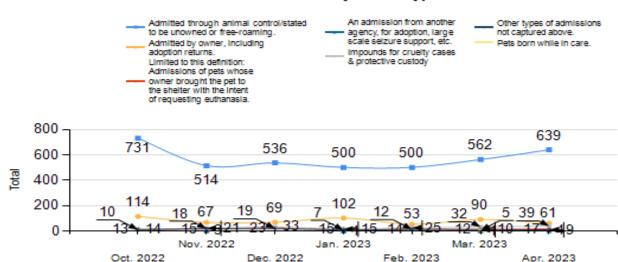
Species	,	Name	Total	Oct. 2022	Nov. 2022	Dec. 2022	Jan. 2023	Feb. 2023	Mar. 2023	Apr. 2023
Canine	В	Stray/At Large	1,101	185	144	152	172	167	181	100
	С	Relinquished by Owner	195	16	8	20	40	16	73	22
	D	Owner Intended Euthanasia	69	7	11	14	10	12	7	8
	Е	Transferred in from Agency (In State)	1	0	0	0	1	0	0	0
	E	Transferred in from Agency (Out of State)	0	0	0	0	0	0	0	0
	F	Cruelty/Confiscate (Other Intakes)	125	12	11	19	11	20	22	30
	F	Returns (Other Intakes)	48	10	9	9	4	4	4	8
	F	Born in the Shelter (Other Intakes)	0	0	0	0	0	0	0	0
		Canine Live Intake	1,539	230	183	214	238	219	287	168
Feline	В	Stray/At Large	2,881	546	370	384	328	333	381	539
	С	Relinquished by Owner	361	98	59	49	62	37	17	39
	D	Owner Intended Euthanasia	40	6	4	9	5	2	5	9
	Е	Transferred in from Agency (In State)	8	0	3	0	0	0	1	4
	E	Transferred in from Agency (Out of State)	0	0	0	0	0	0	0	0
	F	Cruelty/Confiscate (Other Intakes)	54	2	10	14	4	5	10	9
	F	Returns (Other Intakes)	37	0	9	10	3	8	6	1
	F	Born in the Shelter (Other Intakes)	5	0	0	0	0	0	5	0
		Feline Live Intake	3,386	652	455	466	402	385	425	601
	В	Stray/At Large	3,982	731	514	536	500	500	562	639
	С	Relinquished by Owner	556	114	67	69	102	53	90	61
	D	Owner Intended Euthanasia	109	13	15	23	15	14	12	17
	Е	Transferred in from Agency (In State)	9	0	3	0	1	0	1	4
	Е	Transferred in from Agency (Out of State)	0	0	0	0	0	0	0	0
	F	Cruelty/Confiscate (Other Intakes)	179	14	21	33	15	25	32	39
	F	Returns (Other Intakes)	85	10	18	19	7	12	10	9
	F	Born in the Shelter (Other Intakes)	5	0	0	0	0	0	5	0
	G	Total Live Intake	4,925	882	638	680	640	604	712	769



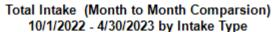
#### Total Intake (Month to Month Comparsion) 10/1/2022 - 4/30/2023 by Species

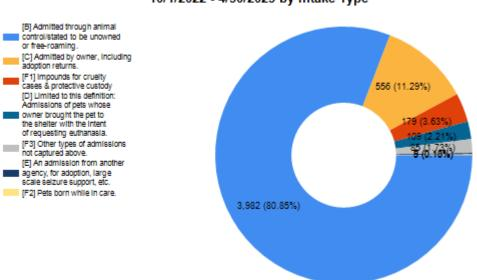


#### Total Intake (Month to Month Comparsion) 10/1/2022 - 4/30/2023 by Intake Type



Intake Date

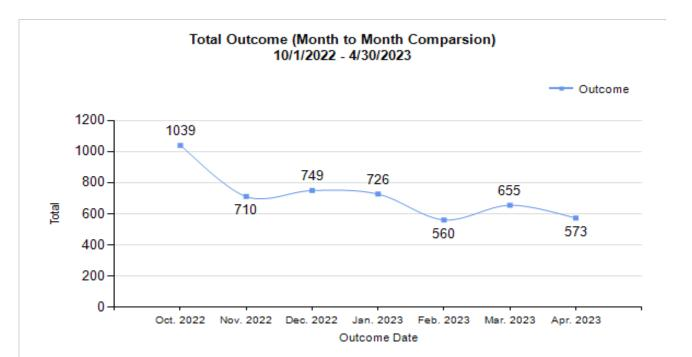


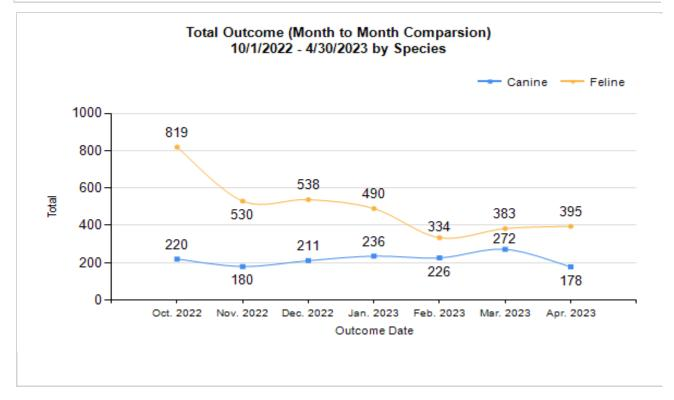


Outcome Statistics Pivoted by Species (10/1/2022 - 4/30/2023

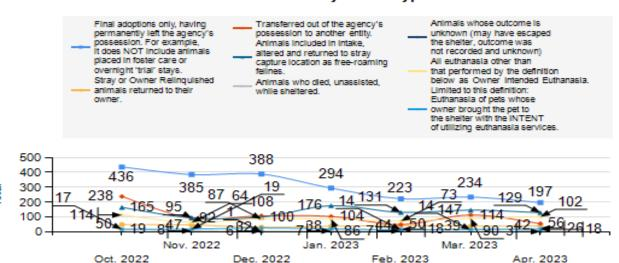
#### Month to Month Comparison

		(10/1/2022 - 4/30/2023									
Species		Name	Total	Oct. 2022	Nov. 2022	Dec. 2022	Jan. 2023	Feb. 2023	Mar. 2023	Apr. 2023	
Canine	Н	Adoption	635	96	78	91	103	96	108	63	
	I	Return to Owner	249	49	34	28	36	36	30	36	
	J	Transferred to Another Agency	343	40	35	37	52	45	95	39	
	K	Return to Field	0	0	0	0	0	0	0	0	
	L	Other Live Outcomes	0	0	0	0	0	0	0	0	
	М	Subtotal: Live Outcomes	1,227	185	147	156	191	177	233	138	
	Ν	Died in Care	5	2	0	0	0	2	1	0	
	0	Lost in Care	1	0	0	0	0	1	0	0	
	Р	Shelter Euthanasia	203	22	19	39	31	33	28	31	
	Q	Owner Intended Euthanasia	87	11	14	16	14	13	10	9	
	R	Subtotal: Other Outcomes	296	35	33	55	45	49	39	40	
		Canine Total Outcome	1,523	220	180	211	236	226	272	178	
Feline	Н	Adoption	1,522	340	307	297	191	127	126	134	
	I	Return to Owner	43	1	13	4	2	8	9	6	
	J	Transferred to Another Agency	419	198	57	71	52	5	19	17	
	K	Return to Field	943	165	95	100	176	131	147	129	
	L	Other Live Outcomes	0	0	0	0	0	0	0	0	
	М	Subtotal: Live Outcomes	2,927	704	472	472	421	271	301	286	
	Ν	Died in Care	93	17	8	6	7	16	13	26	
	0	Lost in Care	10	0	0	1	0	6	0	3	
	Р	Shelter Euthanasia	413	92	45	48	55	40	62	71	
	Q	Owner Intended Euthanasia	46	6	5	11	7	1	7	9	
	R	Subtotal: Other Outcomes	562	115	58	66	69	63	82	109	
		Feline Total Outcome	3,489	819	530	538	490	334	383	395	
	Н	Adoption	2,157	436	385	388	294	223	234	197	
	I	Return to Owner	292	50	47	32	38	44	39	42	
	J	Transferred to Another Agency	762	238	92	108	104	50	114	56	
	K	Return to Field	943	165	95	100	176	131	147	129	
	L	Other Live Outcomes	0	0	0	0	0	0	0	0	
	Ν	Died in Care	98	19	8	6	7	18	14	26	
	0	Lost in Care	11	0	0	1	0	7	0	3	
	P	Shelter Euthanasia	616	114	64	87	86	73	90	102	
	Q	Owner Intended Euthanasia	133	17	19	27	21	14	17	18	
	S	Total Outcome	5,012	1,039	710	749	726	560	655	573	

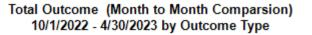


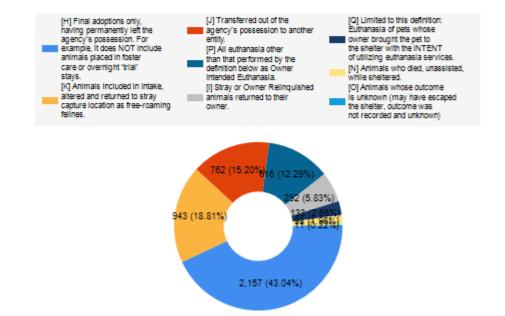


#### Total Outcome (Month to Month Comparsion) 10/1/2022 - 4/30/2023 by Intake Type



Outcome Date





	TOTAL				Canine		Feline			
	Live Release	Live Release (%)	Change (%)	Live Release	Live Release (%)	Change (%)	Live Release	Live Release (%)	Change (%)	
Oct. 2022	889	86.99%	NaN	185	88.52%	NaN	704	86.59%	NaN	
Nov. 2022	619	89.58%	2.59%	147	88.55%	0.04%	472	89.90%	3.31%	
Dec. 2022	628	86.98%	-2.60%	156	80.00%	-8.55%	472	89.56%	-0.34%	
Jan. 2023	612	86.81%	-0.17%	191	86.04%	6.04%	421	87.16%	-2.40%	
Feb. 2023	448	82.05%	-4.76%	177	83.10%	-2.94%	271	81.38%	-5.78%	
Mar. 2023	534	83.70%	1.65%	233	88.93%	5.83%	301	80.05%	-1.33%	
Apr. 2023	424	76.40%	-7.30%	138	81.66%	-7.27%	286	74.09%	-5.96%	
10/1/2022 - 4/30/2023	5012	85.14%								

Formula: M / (S subtract Q) 4,154 / (5,012 subtract 133 ) = 85.14%