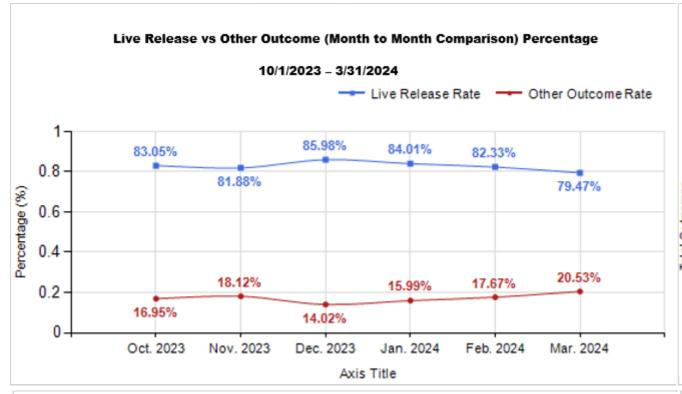
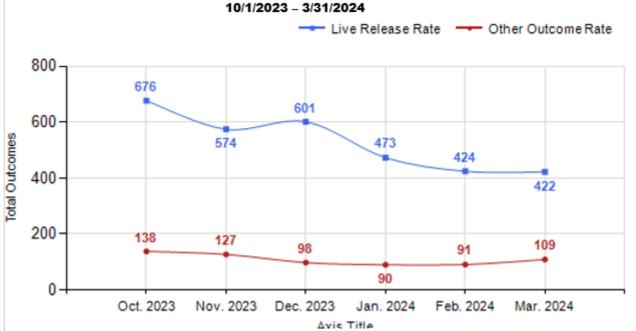
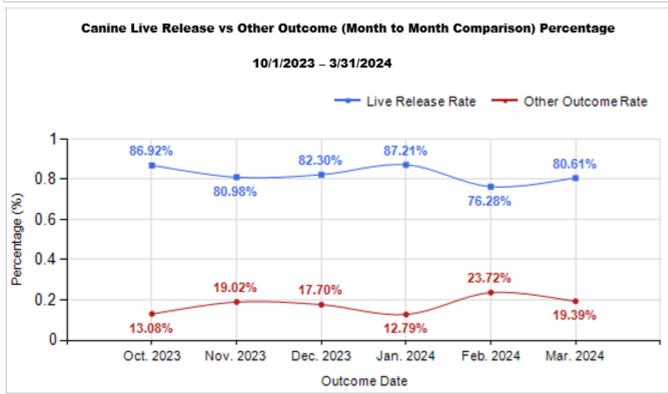
Intake & Outcome Statistics (10/1/2023 - 3/31/2024)					Month to Month Comparison						
	Pivoted by Intake & Outcome	Feline Canine Total		Oct. 2023 Nov. 2023 Dec. 20			Jan. 2024	Feb. 2024	Mar. 2024		
	LIVE INTAKE										
В	Stray/At Large	2,454	841	3,295	718	542	474	533	477	55	
С	Relinquished by Owner	104	119	223	35	38	59	29	24	3	
D	Owner Intended Euthanasia	6	12	18	5	1	2	2	4		
Ε	Transferred in from Agency (In State)	0	0	0	0	0	0	0	0		
E	Transferred in from Agency (Out of State)	0	0	0	0	0	0	0	0		
F	Cruelty/Confiscate (Other Intakes)	33	125	158	26	27	13	16	33	4	
F	Born in the Shelter (Other Intakes)	6	4	10	0	1	0	0	0		
F	Returns (Other Intakes)	16	22	38	7	11	4	5	6		
G	Total Live Intake [B+C+D+E+F]	2,619	1,123	3,742	791	620	552	585	544	65	
	OUTCOMES										
Н	Adoption	1,092	511	1,603	367	368	343	193	161	17	
ı	Return to Owner	24	208	232	54	37	44	37	31	2:	
J	Transferred to Another Agency	61	173	234	40	22	62	33	32	4	
K	Return to Field	1,101	0	1,101	215	147	152	210	200	17	
L	Other Live Outcomes	0	0	0	0	0	0	0	0		
M	Subtotal: Live Outcomes [H+I+J+K+L]	2,278	892	3,170	676	574	601	473	424	42	
N	Died in Care	60	1	61	29	14	5	4	2		
0	Lost in Care	15	1	16	0	1	8	5	0		
Р	Shelter Euthanasia	391	185	576	109	112	85	81	89	10	
Q	Owner Intended Euthanasia	8	36	44	9	7	5	6	5	1:	
R	Subtotal: Other Outcomes [N+O+P+Q]	474	223	697	147	134	103	96	96	12	
S	Total Outcomes [M+R]	2,752	1,115	3,867	823	708	704	569	520	54	
	Asilomar "Lite" Live Release Rate:	83.02%	82.67%	82.92%	83.05%	81.88%	85.98%	84.01%	82.33%	79.47%	
	Canine Asilomar "Lite" Live Release Rate			82.67%	86.92%	80.98%	82.30%	87.21%	76.28%	80.61%	
	Feline Asilomar "Lite" Live Release Rate			83.02%	81.67%	82.16%	87.55%	82.61%	84.96%	78.96°	

Formula: M / (S subtract Q) 3,170 / (3,867 subtract 44) = 82.92%

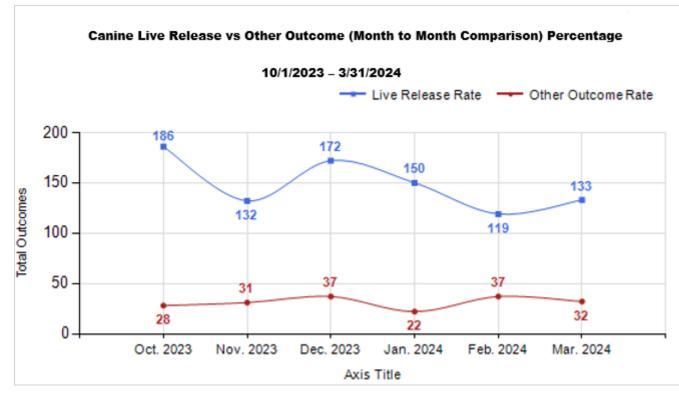


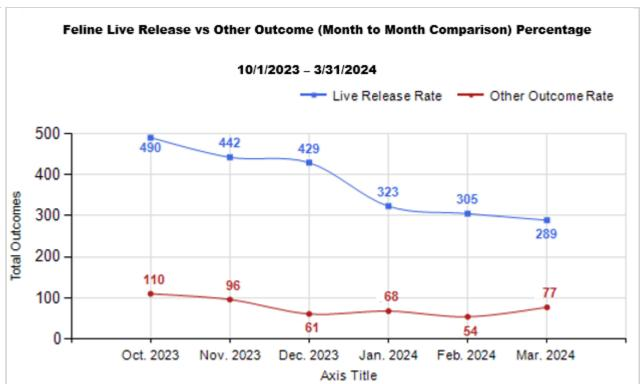


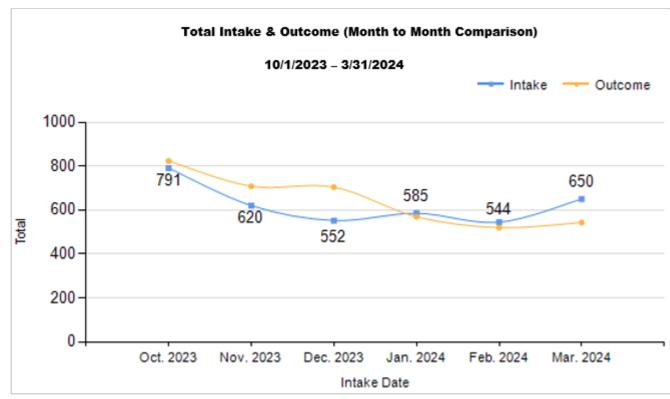
Live Release vs Other Outcome (Month to Month Comparison) Total



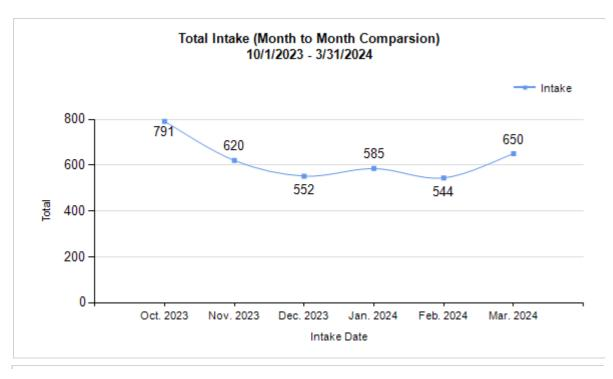






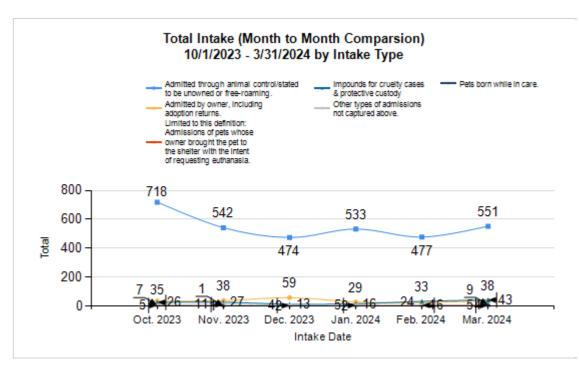


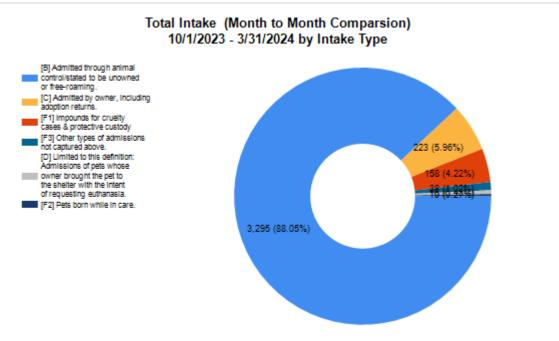
	Intake	Statistics Pivoted by Species (10/1/2023 - 3/31/2024)	Month to Month Comparison							
ecies		Name	Total	Oct. 2023	Nov. 2023	Dec. 2023	Jan. 2024	Feb. 2024	Mar. 2024	
line E	В	Stray/At Large	2,454	553	410	329	392	356	414	
C	С	Relinquished by Owner	104	13	15	36	10	9	2	
Г	D	Owner Intended Euthanasia	6	0	0	2	2	2	(
E	E	Transferred in from Agency (In State)	0	0	0	0	0	0	(
E	E	Transferred in from Agency (Out of State)	0	0	0	0	0	0	(
F	F	Cruelty/Confiscate (Other Intakes)	33	8	8	1	4	11		
F	F	Returns (Other Intakes)	16	4	7	2	1	1		
F	F	Born in the Shelter (Other Intakes)	6	0	0	0	0	0	(
		Feline Live Intake	2,619	578	440	370	409	379	44:	
nine E	В	Stray/At Large	841	165	132	145	141	121	13	
C	С	Relinquished by Owner	119	22	23	23	19	15	1	
Г	D	Owner Intended Euthanasia	12	5	1	0	0	2		
E	E	Transferred in from Agency (Out of State)	0	0	0	0	0	0	(
E	E	Transferred in from Agency (In State)	0	0	0	0	0	0	(
F	F	Cruelty/Confiscate (Other Intakes)	125	18	19	12	12	22	4:	
F	F	Returns (Other Intakes)	22	3	4	2	4	5	,	
F	F	Born in the Shelter (Other Intakes)	4	0	1	0	0	0	;	
		Canine Live Intake	1,123	213	180	182	176	165	20	
E	В	Stray/At Large	3,295	718	542	474	533	477	55°	
(С	Relinquished by Owner	223	35	38	59	29	24	38	
[D	Owner Intended Euthanasia	18	5	1	2	2	4	4	
E	E	Transferred in from Agency (In State)	0	0	0	0	0	0	(
E	E	Transferred in from Agency (Out of State)	0	0	0	0	0	0	(
F	F	Cruelty/Confiscate (Other Intakes)	158	26	27	13	16	33	4:	
F	F	Returns (Other Intakes)	38	7	11	4	5	6		
F	F	Born in the Shelter (Other Intakes)	10	0	1	0	0	0	,	
	G	Total Live Intake	3,742	791	620	552	585	544	65	
	G	Total Live Intake		3,742	3,742 791	3,742 791 620	3,742 791 620 552	3,742 791 620 552 585	3,742 791 620 552 585 544	



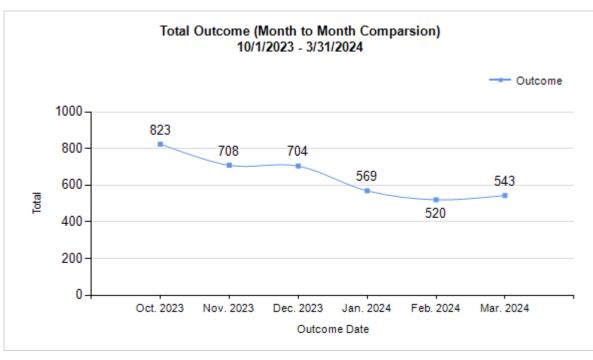
Total Intake (Month to Month Comparsion) 10/1/2023 - 3/31/2024 by Species

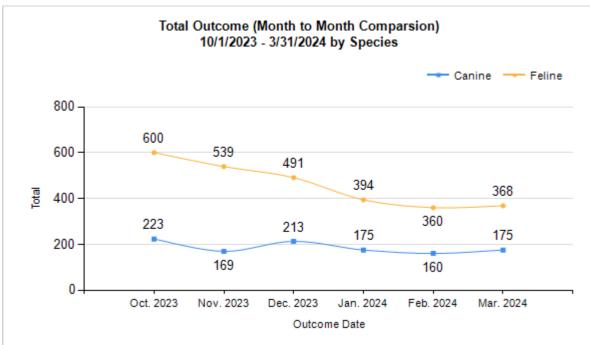


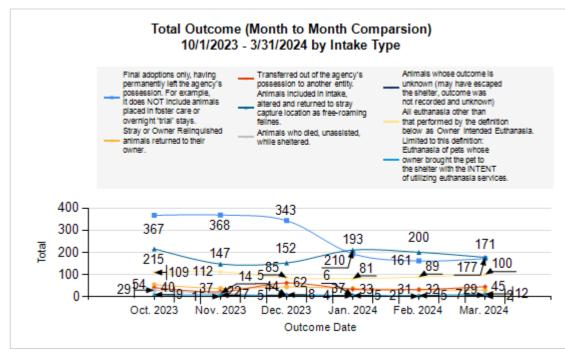


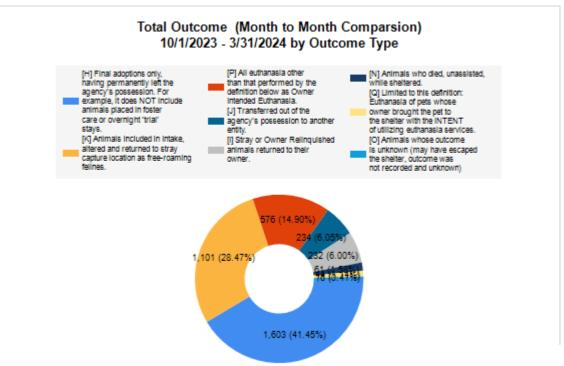


(Outcor	ne Statistics Pivoted by Species (10/1/2023 - 3/31/2024	Month to Month Comparison							
Species		Name	Total	Oct. 2023	Nov. 2023	Dec. 2023	Jan. 2024	Feb. 2024	Mar. 2024	
Feline	Н	Adoption	1,092	267	289	248	102	86	100	
	ı	Return to Owner	24	6	3	5	2	5		
	J	Transferred to Another Agency	61	2	3	24	9	14	9	
	K	Return to Field	1,101	215	147	152	210	200	177	
	L	Other Live Outcomes	0	0	0	0	0	0	(
	М	Subtotal: Live Outcomes	2,278	490	442	429	323	305	289	
	N	Died in Care	60	29	14	5	4	1	7	
	0	Lost in Care	15	0	1	8	5	0	•	
	Р	Shelter Euthanasia	391	81	81	48	59	53	69	
	Q	Owner Intended Euthanasia	8	0	1	1	3	1	2	
	R	Subtotal: Other Outcomes	474	110	97	62	71	55	79	
		Feline Total Outcome	2,752	600	539	491	394	360	368	
Canine	Н	Adoption	511	100	79	95	91	75	71	
	I	Return to Owner	208	48	34	39	35	26	26	
	J	Transferred to Another Agency	173	38	19	38	24	18	36	
	K	Return to Field	0	0	0	0	0	0	(
	L	Other Live Outcomes	0	0	0	0	0	0	(
	M	Subtotal: Live Outcomes	892	186	132	172	150	119	133	
	N	Died in Care	1	0	0	0	0	1	(
	0	Lost in Care	1	0	0	0	0	0	1	
	Р	Shelter Euthanasia	185	28	31	37	22	36	3	
	Q	Owner Intended Euthanasia	36	9	6	4	3	4	10	
	R	Subtotal: Other Outcomes	223	37	37	41	25	41	42	
		Canine Total Outcome	1,115	223	169	213	175	160	179	
	Н	Adoption	1,603	367	368	343	193	161	171	
	ı	Return to Owner	232	54	37	44	37	31	29	
	J	Transferred to Another Agency	234	40	22	62	33	32	45	
	K	Return to Field	1,101	215	147	152	210	200	177	
	L	Other Live Outcomes	0	0	0	0	0	0	(
	N	Died in Care	61	29	14	5	4	2	-	
	0	Lost in Care	16	0	1	8	5	0	2	
	P	Shelter Euthanasia	576	109	112	85	81	89		
	Q	Owner Intended Euthanasia	44							
	S	Total Outcome	3,867							
			0,007	020	. 30					









	TOTAL				Canine		Feline			
	Live Release	Live Release (%)	Change (%)	Live Release	Live Release (%)	Change (%)	Live Release	Live Release (%)	Change (%)	
Oct. 2023	676	83.05%	NaN	186	86.92%	NaN	490	81.67%	NaN	
Nov. 2023	574	81.88%	-1.16%	132	80.98%	-5.93%	442	82.16%	0.49%	
Dec. 2023	601	85.98%	4.10%	172	82.30%	1.32%	429	87.55%	5.39%	
Jan. 2024	473	84.01%	-1.97%	150	87.21%	4.91%	323	82.61%	-4.94%	
Feb. 2024	424	82.33%	-1.68%	119	76.28%	-10.93%	305	84.96%	2.35%	
Mar. 2024	422	79.47%	-2.86%	133	80.61%	4.32%	289	78.96%	-6.00%	
10/1/2023 - 3/31/2024	3867	82.92%								

Formula: M / (S subtract Q) 3,170 / (3,867 subtract 44) = 82.92%