2020 Climate Change Action Plan - Update


Monica Pognon – Director, Natural Resources Division Climate Change Taskforce Meeting August 3, 2023





Agenda

- Overview of the 2020 Climate Change Actions (CCAP)
- Highlights from CCAP
- Notable advancement / Priorities for 2020 CCAP
- Moving forward 2020 CCAP to formulating the 2025 CCAP



2020 Climate Change Action Plan Categories



Policy



Healthy Community



Transportation



Built Environment




Energy Resources



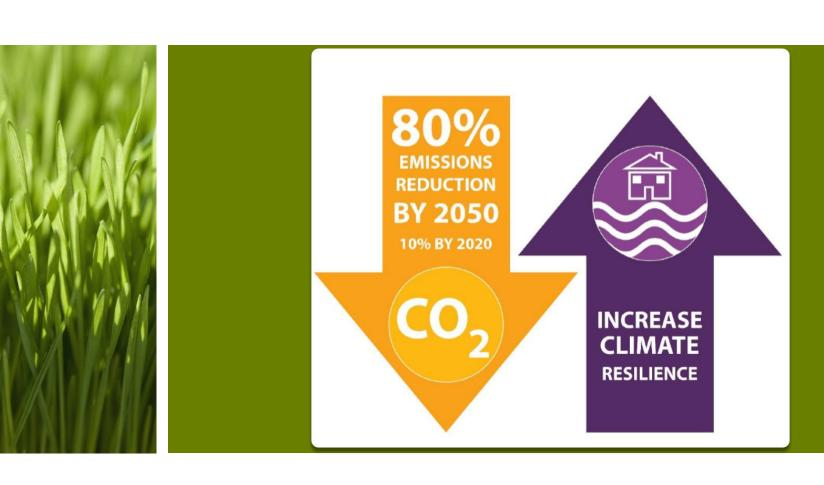
Natural Systems



Water Resources



Goals







Policy

- The actions under Policy advocate for public policies supporting regional resilience and for the advancement of transformative policy changes which will reduce emissions, build climate resilience, and align government objectives and partners including community, industry, research institutions and other.
- Objective: Enact policies and legislation to reduce emissions from transportation, buildings and increase community resilience through adaptation.













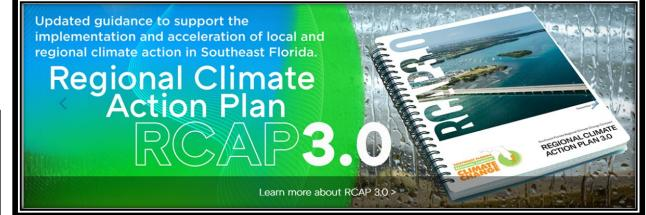
Highlights – Policy



- RCAP 3.0
- Administrative code Prohibit use of Polystyrene and Plastics on County Property
- Southeast Florida Regional Climate Change Summit





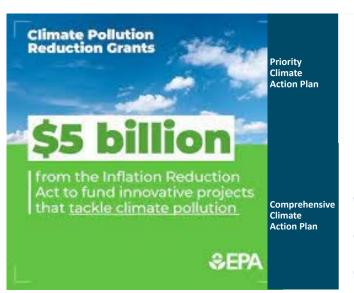


Notable Advancement – Policy

Priorities:

- Regional (Climate Pollution Recovery Grant)
- FDOT /FDEP grants
- Countywide Net-Zero Plan
- Resilience Plan











Healthy Community

- The actions under Healthy Community provide broad community outreach and education on such climate change-related topics as mitigation and adaptation strategies. The expected cost of inaction and promotion of sustainable choices. Additionally, the actions deliver climate change education to all audiences to increase awareness of and mobilize action on climate change.
- Objective: Deliver climate change educational information to all audiences, engage stakeholders to collectively address climate impacts and increase community resilience.





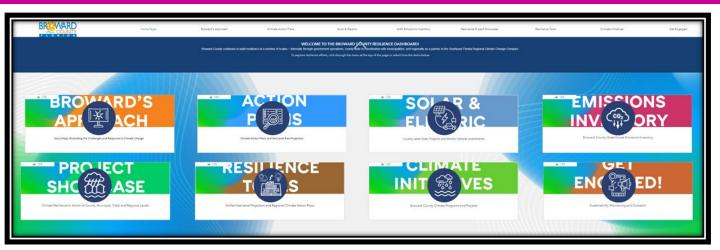




Highlights -Healthy Community

Highlights:

- Resilience Dashboard
- Beat the Heat Story Map and Extreme Heat **Community Survey**
- Website / Social Media
- Resilience Newsletter

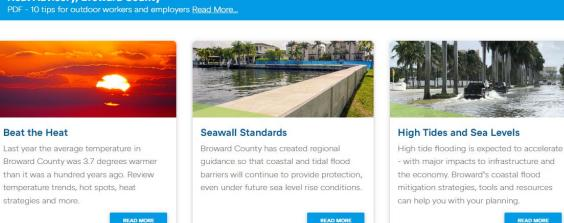








Heat Advisory, Broward County **Beat the Heat** Last year the average temperature in temperature trends, hot spots, heat strategies and more.



Notable Advancement - Healthy Community

Priorities:

- Virtual Resilience Hub
- Multilingual tools and education materials
- Communicating Extreme Heat





pregnant women, and

people with underlying

conditions are at heightened

risk of heat-related illness.



of heat-related illness or

even death as a result of

prolonged exposure.



people and likely to result in

heat-related illness or even





Employers are Responsible for Protecting Workers from Heat Illness

By law employers are responsible for providing workplaces free of known safety hazards, including extreme heat.

It is your responsibility to:

- **✓** Provide workers with water, rest and shade.
- ✓ Allow new or returning workers to gradually increase workloads and take more frequent breaks during the first week of work as they build a tolerance for working in the heat.
- **▼** Plan for emergencies and train workers on prevention.
- **✓** Monitor workers for signs of illness.

osha.gov/heat



Transportation

• The actions to improve transportation include the reduction of emissions from single-occupancy fossil fuel-powered vehicles by increasing the use of multi-modal systems, expanding electric vehicle use and increasing access to charging infrastructure. Resilience will be increased by better ensuring connectivity across modes and sectors of transportation and by assessing and addressing system vulnerabilities through new projects.

• Objective :Increase the resilience of the transportation system and infrastructure and reduce emissions; electrify the County vehicle fleet by 2030; reduce transportation emissions by 2% each

year.



Highlights -Transportation



Highlights:

- County facilities 126 Level II EV chargers installed; 1 Level II EV fast charger installed
- BCPS 60 Electric Buses 2023/2024 School year
- BCT 12 Electric Buses operating; 32 added to fleet in 2023
- BC Fleet 73 electric vehicles/trucks in county fleet; 57 EV's on order for FY23
- BCT Premium Mobility Plan (PREMO)







PREMO Goals

The following goals are the foundation for PREMO. The goals were developed collaboratively with the Project Advisory Group (PAG), leadership, and agency staff.













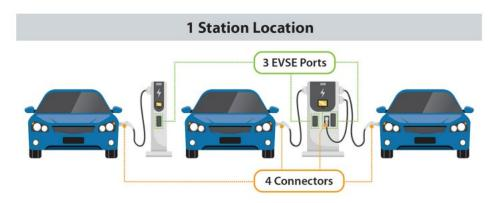


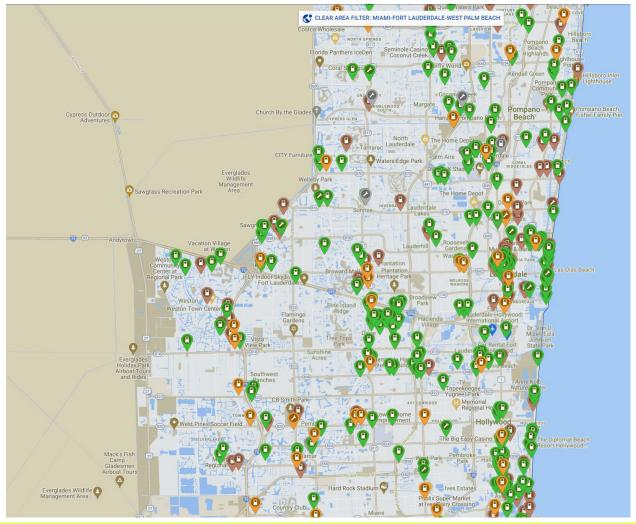


Notable Advancements - Transportation

Priorities:

 Electric Vehicle Charging Infrastructure Strategy







Built Environment

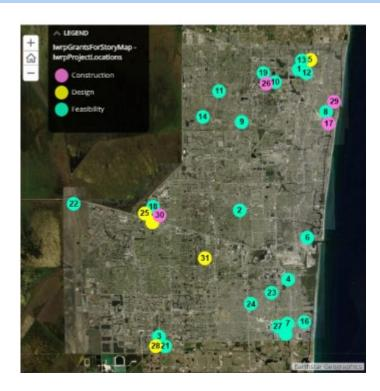
- The actions under Built Environment build stronger communities and infrastructure, protect critical sectors of our industry, government and natural resources, and use sound science to better understand and address climate impacts.
- Objective: Assess the impacts of climate change on the built environment; provide tools for climate resilience and support climate-resilient investments; and reduce risk through proactive planning for transportation, energy, and natural infrastructure.

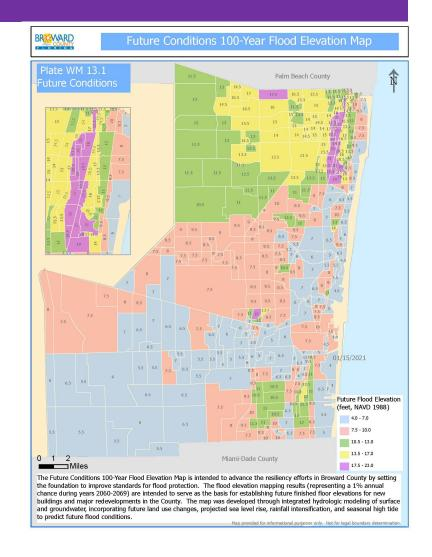


Highlights - Built Environment

Highlights:

- Adopted Future 100- year Flood Elevation Map 2021
- Integrated Water Resources Plan





Notable Advancement - Built Environment

Priorities:

- Maintain beaches
- Engagement with Community Based Organizations
- CPRG grant planning
- GW table map
- Resilient Florida Grants











Energy Resources

- The actions under Energy Resources increase sustainable consumption through efficiency and conservation efforts, expand renewable and alternative fuel infrastructure, and create incentive programs and opportunities to reduce energy burdens.
- Objective: Reduce emissions from electricity by 2% per year; Achieve a renewable energy portfolio of 30% by 2030; and Reduce waste.



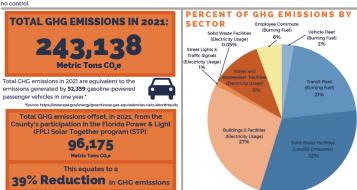


Highlights - Energy Resources



OVERVIEW

To gain a better understanding of the greenhouse gas (GHG) emissions being generated as part of Broward County's everyday business practices, government operations GHG emissions are calculated annually using the ICLEI Clearpath tool. GHG inventories enable local governments to assess their risks and opportunities, track their progress, and create a strategy to reduce emission in a quantifiable and transparent way. Under the government operations protocol a local government accounts for 100 percent of the GHG emissions from operations over which it has control. It does not account for GHG emissions from operations in which it owns an interest but has percentral.





Highlights:

- Government Operations and Countywide GHG Reports
- County solar projects
- PACE

Municipal Solar

Complete & Under Construction

14

of 16 planned
County EV Fleet

County Owned Electric Vehicles

58 Cumulative EV

MW Provided by County-funded Solar Complete & Under Contruction



of total MW planned

BROWARD

County Solar Legend
Complete & Under Construction
Commission Districts
Commission Districts

of 18 planned
County EV Charging

County Owned EV Infrastructure 109

)



FPL Offsets Commitment



of total MW offset commitment

PACE Broward By The Numbers thru 3/2023





\$11,633,346

*Based on FPL \$.1025 kWh rate



Enough Energy Saved to Power

10,137







Solar Capacity Installed




Broward.org/NaturalResources/Sustainability

Notable Advancement - Energy Resources

Priorities:

- Promote Private Sector efforts
- Supporting partnerships with Solar United Neighbors (SUN) and Solar and Energy Loan Fund (SELF)









Natural Systems

- The actions under Energy Resources evaluate and reduce the impacts of climate change on our natural systems and further the integration of natural systems into the urban environment to increase resilience to future climate change impacts.
- Objective: Preserve reefs, natural areas and habits to help protect native species; Integrate natural systems and green infrastructure throughout the community; and Evaluate current and future impacts of climate change on our natural resources and ecosystems.





Highlights - Natural Systems



Highlights:

- Coastal Dune Project Funding Increase
- Public outreach on coral reef







Notable Advancement - Natural Systems

Priorities:

- Informational signage on Resilience Efforts
- Increase tree canopy utilizing Tree Trust Fund








Water Resources

- The actions under Water Resources maintain adequate water supply through efficiency and conservation efforts, develop decision support tools necessary to build community resilience and increase the resilience of natural systems through water resource management.
- Objective: Ensure existing water resources are protected and remain available through conservation and sustainable management; Preserve capacity by diversifying source alternatives; Balance the water needs of public consumers and natural systems.







Climate Change Task Force Meeting

Highlights - Water Resources

Highlights:

- Completion of the C₅₁ Reservoir
- TY Park water reuse





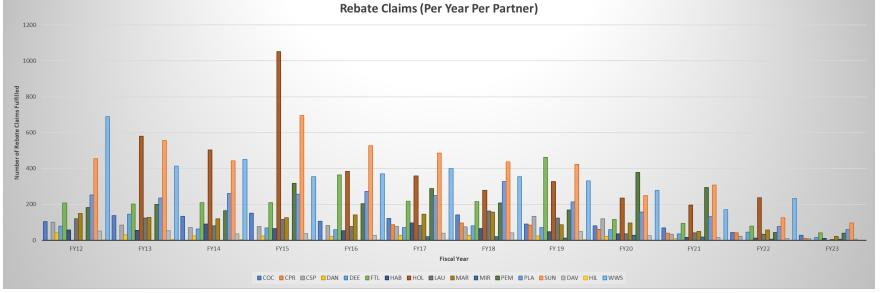


Notable Advancement - Water Resources



Priorities:

Conservation Pays Updates





Moving Forward 2020 CCAP 2025 CCAP

Open Discussion

